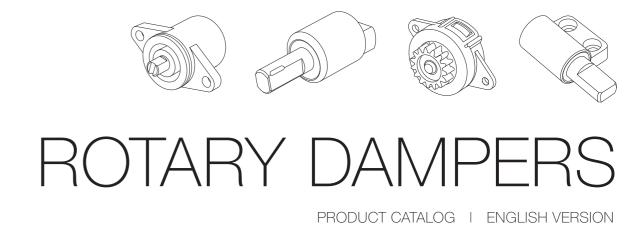
## TOK



# Contents

	s of rotary da	ampers (Horizo	ontal use	, Vertical	US	e, Continuo	ous rotation)		····· F	⊃1-2
Produ	uct famili	es							F	⊃3 - ∠
										<b>)</b> [ (
			• • • • • • • • • •	• • • • • • • • • • • • • • • • • • • •	••••	• • • • • • • • • • • • • • • • • • • •	• • • • • • • • • • • • • • • • • • • •	• • • • • • • • • • • • • • • • • • • •	·····	<sup>9</sup> 5 - (
• 1100	ucts overvie	VV								
Produ	uct introd	duction			• • • •		• • • • • • • • • • • • • • • • • • • •		Р	7 - 68
Туре	Torque		*O.D.	Page		Type	Torque		*O.D.	Page
	[N·m]	(lbf-in)	[mm]				[N·m]	(lbf-in)	[mm]	
TD73	0.05 to 0.29	(0.44 to 2.57)	Ø 11	7 - 8		TD42	4.90 to 8.83	(43.37 to 78.15)	Ø 40.2	39 - 40
TD60	0.49 to 1.96	(4.34 to 17.35)	-	9 - 10		TD89	5.0 to 10.0	(44.25 to 88.51)	Ø 26	41 - 42
TD27/28	0.49 to 1.96	(4.34 to 17.35)	Ø 22	11 - 14		TD75	0.10 to 0.29	(0.89 to 2.57)	Ø 11	43 - 44
TD54	0.78 to 1.96	(6.90 to 17.35)	Ø 20	15 - 16		TD38	0.15 to 0.59	(1.33 to 5.22)	Ø 22	45 - 46
TD56	0.98 to 2.94	(8.67 to 26.02)	Ø 18	17 - 18		TD99 *V	1.00 to 2.00	(8.85 to 17.70)	Ø 18	47 - 48
TD99 *H	0.98 to 1.96	(8.67 to 17.35)	Ø 18	19 - 20		TD148	0.10 to 0.30	(0.89 to 2.66)	Ø 11	49 - 50
SR3	1.00	(8.85)	-	21 - 22		TD99 *H&V	1.00 to 2.00	(8.85 to 17.70)	Ø 18	51 - 52
TD100	1.00 to 3.00	(8.85 to 26.55)	Ø 16	23 - 24		TD136	0.002	(0.018)	Ø 10	53 - 54
TD112	1.50 to 3.00	(13.28 to 26.55)	Ø 18	25 - 26		TD101	0.0025 to 0.004	(0.022 to 0.035)	Ø 6	55 - 56
TD118	1.50 to 3.50	(13.28 to 30.98)	Ø 19.8	27 - 28		TD102	0.0025 to 0.015	(0.022 to 0.133)	Ø 14.9	57 - 58
TD69	1.50 to 4.00	(13.28 to 35.40)	Ø 20	29 - 30		TD130	0.004	(0.035)	Ø 10	59 - 60
TD22	2.45 to 3.92	(21.68 to 34.69)	Ø 16.2	31 - 32		TD88	0.01 to 0.04	(0.09 to 0.35)	Ø 15	61 - 62
TD133	3.00	(26.55)	Ø 20	33 - 34		TD62	0.03 to 0.20	(0.27 to 1.77)	Ø 28	63 - 64
TD129	3.50 to 4.00	(30.98 to 35.40)	Ø 16	35 - 36		TD96	0.05 to 0.15	(0.44 to 1.33)	Ø 25	65 - 66
TD90	3.50 to 5.00	(30.98 to 44.25)	-	37 - 38		TD58	0.30 to 1.60	(2.66 to 14.16)	Ø 34	67 - 68
'			I	*O.D.: Outer	dian	neter *H: Hor	izontal use *V: Ve	ertical use *H&V:	Horizontal & '	vertical us
Preca • Warr • Caut	_	or use			•••					·· P 69

Rotary dampers operate the applications gently.

The viscous resistance of the oil filled in the rotary damper provides the following advantages:

- Control of sudden operation - Noise reduction - Impact mitigation - Safety enhancement

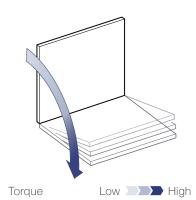
You can select rotary dampers from among the following three product groups according to your application: Partial rotation angle damper for horizontal and vertical uses, and continuous rotation dampers.

### Types of rotary dampers

#### Partial rotation



Horizontal use



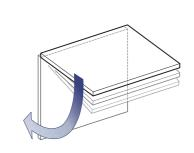
Horizontal use is applied to the case where the final position of a moving object (application) becomes horizontal.

A rotary damper is placed at the rotation center, and the rotary damper torque increases gradually as the position becomes horizontal.

- Applications
- Dust boxes
- Toilet seat covers
- Piano lids
- TV console doors
- Industrial refrigerator doors



Vertical use Range of motion:



Torque

High Low

Vertical use is applied to the case where the final position of a moving object (application) is suspended vertically.

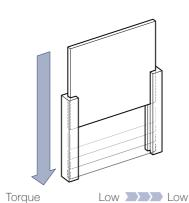
A rotary damper is placed at the rotation center, and the rotary damper torque becomes the largest at the horizontal position and then decreases gradually.

- Applications
- Bakery shelves
- Range hoods
- Vending machines
- Shower sheets
- Cat doors

#### Continuous rotation



Continuous rotation



This method is used to slow the movement of free fall, as well as the pop-up operation, by means of a spring, using the rack and pinion

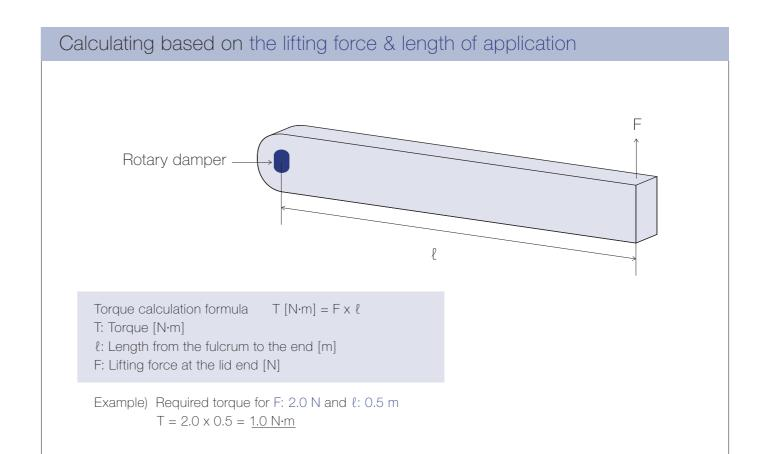
This enables the operation of a moving object at constant speed.

Applications

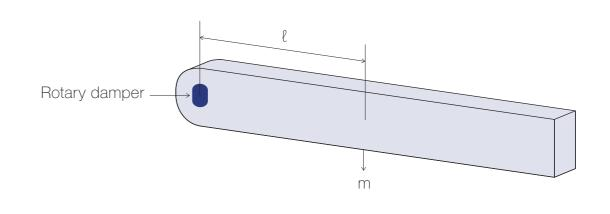
mechanism.

- Drink dispenser
- Sliding doors
- Cord rewinding
- Flush buttons
- Drink holders

### How to estimate required torque for a partial rotation angle damper







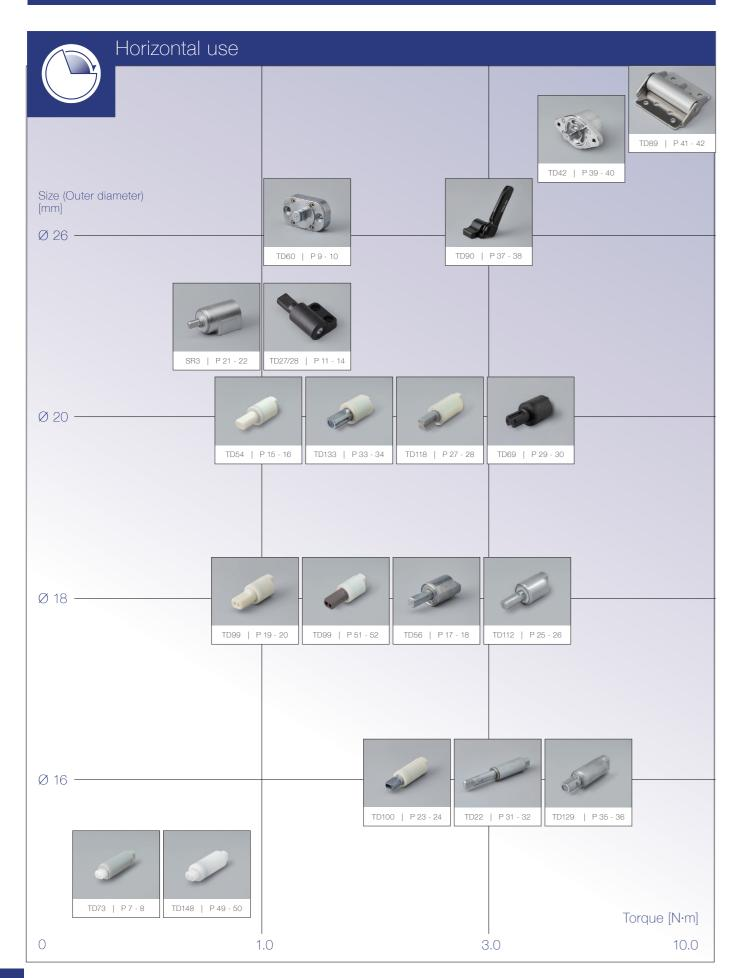
Torque calculation formula  $T[N\cdot m] = m \times g \times \ell$ 

- T: Torque [N·m]
- m: Mass [kg]
- g: Gravitational acceleration is defined as 9.8 m/s<sup>2</sup>
- ℓ: Length from the fulcrum to the gravity center [m]

Example) Required torque for m: 0.408 kg and  $\ell$ : 0.25 m


 $T = 0.408 \times 9.8 \times 0.25 = 1.0 \text{ N} \cdot \text{m}$ 

# Product families



# Product families





# Index

### Partial rotation angle damper

TD27/28

Horizontal use type

Torque: 0.49 to 1.96 N·m

(Torque adjustment function)

- Horizontal use type
- Vertical use type
- Horizontal & Vertical use type

### Continuous rotation damper

- Continuous rotation type



Horizontal use type Torque: 0.05 to 0.29 N·m

P7-8

P 11 - 14

P 17 - 18

P 25 - 26

P 29 - 30

P 33 - 34



TD60 Horizontal use type Torque: 0.49 to 1.96 N·m

P 9 - 10

P 15 - 16

P 19 - 20

P 23 - 24

P 27 - 28

P 31 - 32

P 35 - 36



TD54 Horizontal use type Torque: 0.78 to 1.96 N⋅m



TD56 Horizontal use type Torque: 0.98 to 2.94 N·m



TD99 Horizontal use type Torque: 0.98 to 1.96 N·m



Horizontal use type Torque: 1.0 N·m (Automatic torque adjustment function)



TD100 Horizontal use type Torque: 1.0 to 3.0 N·m



TD112 Horizontal use type Torque: 1.5 to 3.0 N·m



TD118 Horizontal use type Torque: 1.5 to 3.5 N·m



Horizontal use type Torque: 1.5 to 4.0 N·m



Horizontal use type Torque: 2.45 to 3.92 N·m



TD133 Horizontal use type Torque: 3.0 N·m

TD129



Horizontal use type Torque: 3.5 to 4.0 N·m

# Index



Horizontal use type Torque: 3.5 to 5.0 N·m

P 37 - 38

P 41 - 42

P 45 - 46

P 49 - 50

P 53 - 54

P 57 - 58

P 61 - 62

P 65 - 66



Horizontal use type Torque: 4.90 to 8.83 N·m

P 39 - 40

P 43 - 44

P 47 - 48

P 51 - 52

P 55 - 56

P 59 - 60

P 63 - 64

P 67 - 68



TD89 Horizontal use type Torque: 5.0 to 10.0 N·m



Vertical use type Torque: 0.10 to 0.29 N·m



TD38 Vertical use type Torque: 0.15 to 0.59 N⋅m



TD99 Vertical use type Torque: 1.0 to 2.0 N·m



TD148 Horizontal & Vertical use type Torque: 0.10 to 0.30 N·m



TD99 Horizontal & Vertical use type Torque: 1.0 to 2.0 N·m



TD136 Continuous rotation type Torque: 2.0 mN·m



Continuous rotation type Torque: 2.5 to 4.0 mN·m



TD102 Continuous rotation type Torque: 2.5 to 15.0 mN·m

Continuous rotation type

Torque: 10.0 to 40.0 mN·m



Continuous rotation type Torque: 4.0 mN·m





TD96 Continuous rotation type Torque: 50.0 to 150.0 mN·m



Continuous rotation type Torque: 30.0 to 200.0 mN·m



Continuous rotation type Torque: 0.3 to 1.6 N·m



#### Product lineup









TD73A

Features

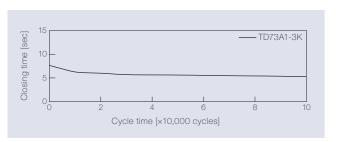
- The smallest horizontal use damper(Ø 11 mm)
- The form of the TD73 is symmetrical, so it can be inserted in either direction
- Gray color makes the product inconspicuous
- Best-selling products

Product name	Torque [N·m] (lbf·in)	Damping direction	Shaft color
TD73A1-0.5K	0.05 (0.44)		
TD73A1-1K	0.10 (0.89)	CW	Natural
TD73A1-2K	0.20 (1.77)	Ovv	INATUIAI
TD73A1-3K	0.29 (2.57)		

Product name	Torque [N·m] (lbf·in)	Damping direction	Shaft color
TD73B1-0.8K	0.08 (0.71)		
TD73B1-1K	0.10 (0.89)	CCW	Grav
TD73B1-2K	0.20 (1.77)	COVV	Gray
TD73B1-3K	0.29 (2.57)		

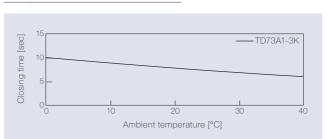
### Product specifications

#### Durability



Torque	0.29 N·m (2.57 lbf·in)	
Radial load	N/A	
Angle range of closing time	70 to 0 deg.	
Temperature	23 ± 2°C (73.4 ± 35.6°F)	
Durability	100,000 cycles	

#### Temperature characteristics



Measured according to the performance management testing method shown below after leaving in each designated ambient temperature for over one hour.

#### Performance management testing method

As the torque of partial rotation angle dampers is not consistent, the closing time measurement jig is used for the performance tests.

#### [Operation during measurement]

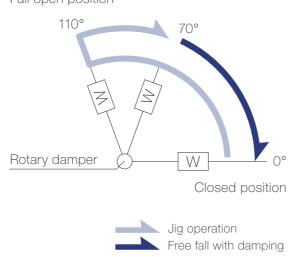
(Secures the housing of a rotary damper and moves its shaft) All rotary dampers are managed by the following closing time test.

Test mode [110°  $\rightarrow$  70° (Pause)  $\rightarrow$  (Free fall with damping)  $\rightarrow$  0°] \* Horizontal plane: 0°

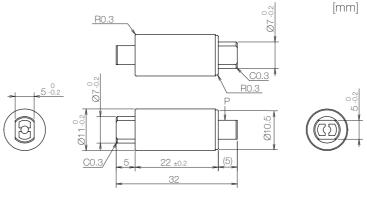
#### Inspection specification before shipping

· ·	1 1 0	
Туре	Preset torque [N·m] (lbf·in)	Closing time
0.5K	0.05 (0.44)	
0.8K	0.08 (0.71)	2 to 10 sec
1K	0.10 (0.89)	2 10 10 500
2K	0.20 (1.77)	
3K	0.29 (2.57)	5 to 15 sec

#### Full open position



### Product information



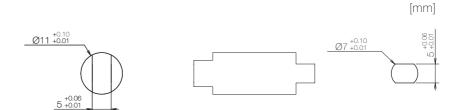
\* General tolerance: ±0.3

- Opening angle: 110°
- Product weight: Approx. 3 g
- Allowable radial load (P): 29.4 N

#### Main materials

Housing	Plastic (POM)	
Cap	Plastic (POM)	
Shaft	Plastic (POM)	

### Dimensions related to mounting

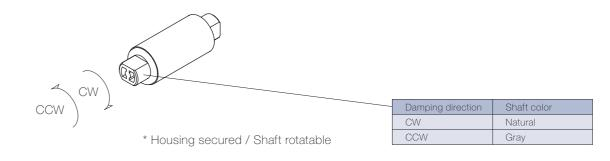


### Opening angle



\* Shaft position at the time of shipping: Closed position

#### Damping directions





#### Product lineup





TD60A





- The thinnest products for horizontal use
- Space-saving design

Features

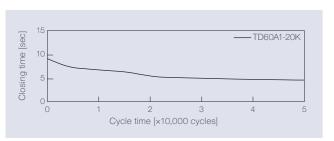
- High rigidity achieved by the use of zinc alloy

Product name	Torque [N·m] (lbf·in)	Damping direction
TD60A1-5K	0.49 (4.34)	
TD60A1-10K	0.98 (8.67)	014/
TD60A1-15K	1.47 (13.01)	CW
TD60A1-20K	1.96 (17.35)	

Product name	Torque [N·m] (lbf·in)	Damping direction
TD60B1-5K	0.49 (4.34)	
TD60B1-10K	0.98 (8.67)	0011
TD60B1-15K	1.47 (13.01)	CCW
TD60B1-20K	1.96 (17.35)	

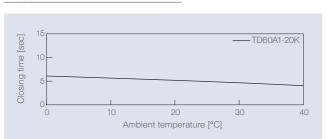
### Product specifications

#### Durability



Torque	1.96 N·m (17.35 lbf·in)	
Radial load	N/A	
Angle range of closing time	70 to 0 deg.	
Temperature	23 ± 2°C (73.4 ± 35.6°F)	
Durability	50,000 cycles	

#### Temperature characteristics



Measured according to the performance management testing method shown below after leaving in each designated ambient temperature for over one hour.

#### Performance management testing method

As the torque of partial rotation angle dampers is not consistent, the closing time measurement jig is used for the performance tests.

#### [Operation during measurement]

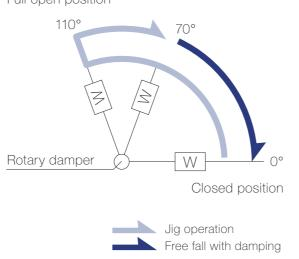
(Secures the housing of a rotary damper and moves its shaft.) All rotary dampers are managed by the following closing time test.

Test mode [110°  $\rightarrow$  70° (Pause)  $\rightarrow$  (Free fall with damping)  $\rightarrow$  0°] \* Horizontal plane: 0°

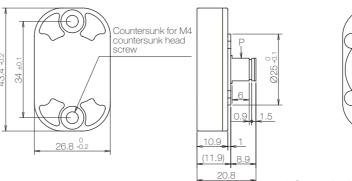
#### Inspection specification before shipping

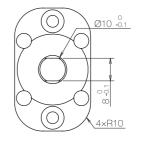
Туре	Preset torque [N·m] (lbf·in)	Closing time
5K	0.49 (4.34)	
10K	0.98 (8.67)	5 to 15 sec
15K	1.47 (13.01)	
20K	1.96 (17.35)	3 to 12 sec

#### Full open position



### Product information





\* General tolerance: ±0.3

- Opening angle: 110°
- Product weight: Approx. 64 g
- Allowable radial load (P): 19.6 N

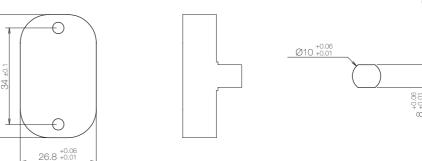
#### Main materials

Housing	Zinc alloy (ZDC)	
Cap	Zinc alloy (ZDC)	
Shaft	Zinc alloy (ZDC)	
Screw	Stainles steel (SUS)	

### Dimensions related to mounting

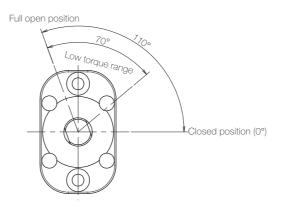
[mm]

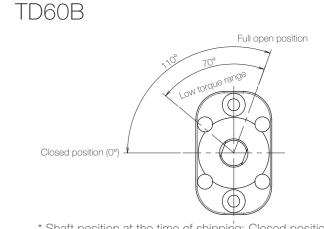
[mm]



### Opening angle

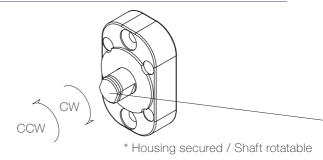
### TD60A





\* Shaft position at the time of shipping: Closed position

### Damping directions



	Damping direction	Engraved mark
1	CW	CW
	CCW	CCW

#### Product lineup









Features

- Equipped with torque adjustment function
- A dedicated bracket enables the use of this product as a rotary damper hinge

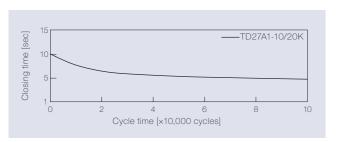
Product name	Torque [N·m] (lbf·in)	Damping direction
TD27A1-5/13K	0.49 (4.34) to 1.27 (11.24)	CW
TD27B1-5/13K	0.49 (4.54) (0 1.27 (11.24)	CCW
TD27A1-10/20K	0.98 (8.67) to 1.96 (17.35)	CW
TD27B1-10/20K	0.30 (0.07) 10 1.30 (17.55)	CCW

Product name	Torque [N·m] (lbf·in)	Damping direction
TD28A1-5/13K	0.49 (4.34) to 1.27 (11.24)	CW
TD28B1-5/13K	0.49 (4.04) (0 1.27 (11.24)	CCW
TD28A1-10/20K	0.98 (8.67) to 1.96 (17.35)	CW
TD28B1-10/20K		CCW

### Product specifications

Product image

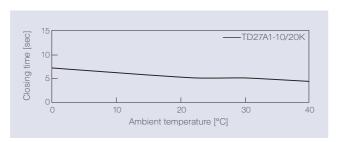
#### Durability



Torque	1.96 N·m(17.35 lbf·in)
Radial load	N/A
Angle range of closing time	70 to 0 deg.
Temperature	23 ± 2°C (73.4 ± 35.6°F)
Durability	100,000 cycles

#### Temperature characteristics

Full open position



Measured according to the performance management testing method shown below after leaving in each designated ambient temperature for over one hour.

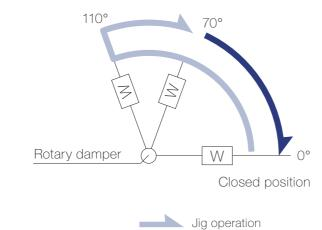
#### Performance management testing method

As the torque of partial rotation angle dampers is not consistent, the closing time measurement jig is used for the performance tests.

#### [Operation during measurement]

(Secures the housing of a rotary damper and moves its shaft.) All rotary dampers are managed by the following closing time test.

Test mode [110°  $\rightarrow$  70° (Pause)  $\rightarrow$  (Free fall with damping)  $\rightarrow$  0°] \* Horizontal plane: 0°

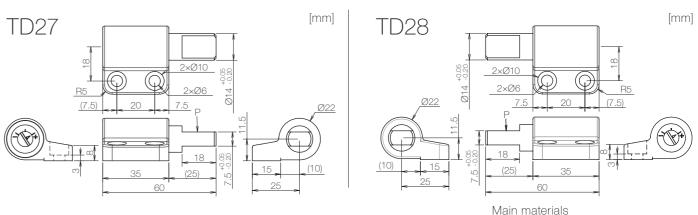


Free fall with damping

Inspection specification before shipping

Туре	Preset torque [N·m] (lbf·in)	Closing time
5/13K	1.27 (11.24)	0 to 15 ooo
10/20K	1.96 (17.35)	3 to 15 sec

### Product information



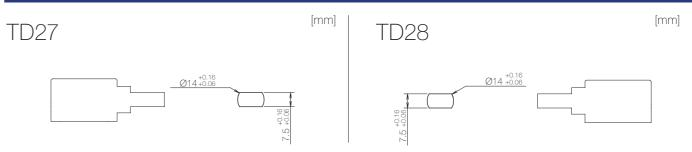
- Opening angle: 110°

- Product weight: Approx. 30 g
- Allowable radial load (P): 29.4 N

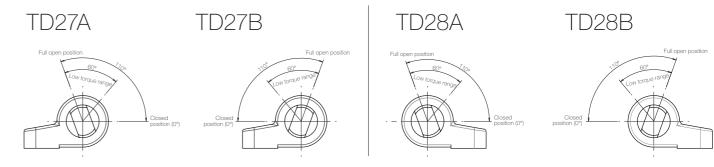
\* General tolerance: ±0.2

Housing Plastic (PBT) Plastic (PBT) Plastic (PBT)

### Dimensions related to mounting



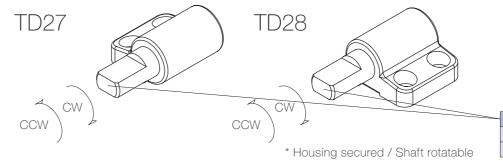
### Opening angle



- \* Shaft position at the time of shipping: Closed position
- \* The adjustment slot position at the time of shipping: Max. torque

### Damping directions

Rotation directions of the shaft to which torque is applied



Damping direction Engraved mark CW R CCW

#### Torque adjustment function





Torque adjustment slot

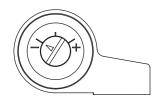
As the torque of the rotary damper is adjustable, it is not necessary to obtain the products with various torques according to the application to be used.

The torque can be adjusted simply by turning the slot of the rotary damper with a flathead screwdriver. Since the torque adjustment range can be more than doubled, the same rotary damper is applicable to both an application of 0.49 N·m and an application of 1.27 N·m.

Adjusting the torque makes coping with fine feeling and variation in an application possible.

#### Torque adjustment method

#### When increasing the torque



5/13K : 0.49N·m (4.34 lbf·in)

10/20K: 0.98N·m (8.67 lbf·in)







Rotate in the + (plus) direction

5/13K : 1.27N·m (11.24 lbf·in) 10/20K: 1.96N·m (17.35 lbf·in)

#### Adjustment position





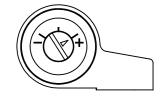




5/13K : 0.88N·m (7.79 lbf·in) 10/20K: 1.47N·m (13.01 lbf·in)

5/13K : 1.08N·m (9.56 lbf·in) 10/20K: 1.72N·m (15.22 lbf·in)

#### When decreasing the torque



5/13K : 0.69N·m (6.11 lbf·in)

10/20K: 1.22N·m (10.80 lbf·in)

5/13K : 1.27N·m (11.24 lbf·in) 10/20K: 1.96N·m (17.35 lbf·in)



Rotate in the - (minus) direction

5/13K : 0.49N·m (4.34 lbf·in) 10/20K: 0.98N·m (8.67 lbf·in)

RoHS compliant

#### Product lineup



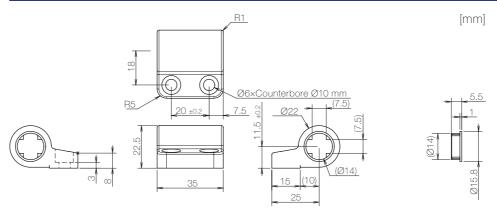
TD27/28 Bracket

Combining TD27/28 with an optional bracket enables the use of this product as a rotary damper hinge.

It can be attached easily, and the shape of the rotary damper hinge can be changed depending on the method of mounting the bracket. And the cap of the bracket is detachable and can be used for either side. (It's best to minimize the number of times of detaching the cap)

> Product name TD27/28 Bracket

### Product information

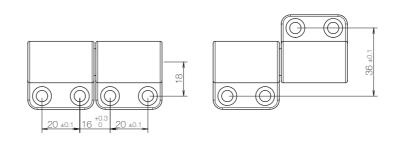


- Product weight: Approx. 15 g

Main materials

Housing Plastic (PBT) Plastic (PBT)

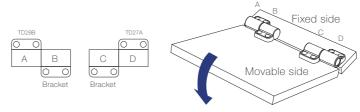
### Dimensions related to mounting



[mm]

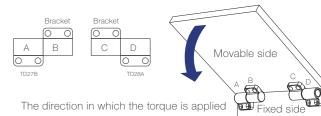
\* General tolerance: ±0.3

#### Combination of the products that are mounted outside



The direction in which the torque is applied

#### Combination of the products that are mounted inside



#### Product lineup







TD54B



TD54A

Product image

Torque [N·m] (lbf·in) Damping direction Product name Shaft color TD54A2-8K 0.78 (6.90) TD54A2-10K 0.98 (8.67) CW Natural TD54A2-15K 1.47 (13.01) TD54A2-20K 1.96 (17.35)

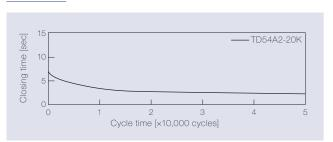
#### Features

- Made with chemical-resistant PBT plastic is used
- 100% plastic version of TD133

Product name	Torque [N·m] (lbf·in)	Damping direction	Shaft color
TD54B2-8K	0.78 (6.90)		
TD54B2-10K	0.98 (8.67)	CCW	Fog blue
TD54B2-15K	1.47 (13.01)	COVV	rog blue
TD54B2-20K	1.96 (17.35)		

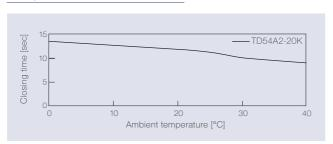
### Product specifications

#### Durability



Torque	1.96 N·m (17.35 lbf·in)
Radial load	N/A
Angle range of closing time	70 to 0 deg.
Temperature	23 ± 2°C (73.4 ± 35.6°F)
Durability	50,000 cycles

#### Temperature characteristics



Measured according to the performance management testing method shown below after leaving in each designated ambient temperature for over one hour.

#### Performance management testing method

As the torque of partial rotation angle dampers is not consistent, the closing time measurement jig is used for the performance tests.

#### [Operation during measurement]

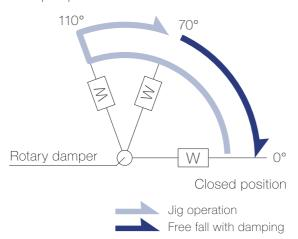
(Secures the housing of a rotary damper and moves its shaft) All rotary dampers are managed by the following closing time test.

Test mode [110°  $\rightarrow$  70° (Pause)  $\rightarrow$  (Free fall with damping)  $\rightarrow$  0°] \* Horizontal plane: 0°

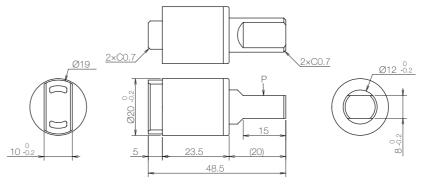
Inspection specification before shipping

Preset torque [N·m] (lbf·in)	Closing time
0.78 (6.90)	
0.98 (8.67)	5 to 20 sec
1.47 (13.01)	3 to 20 sec
1.96 (17.35)	
	0.78 (6.90) 0.98 (8.67) 1.47 (13.01)

### Full open position



#### Product information



\* General tolerance: ±0.3

- Opening angle: 110°
- Product weight: Approx. 13 g
- Allowable radial load (P): 29.4 N

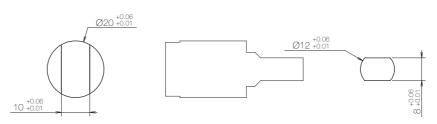
#### Main materials

Housing	Plastic (PBT)
Cap	Plastic (PBT)
Shaft	Plastic (PBT)

### Dimensions related to mounting

[mm]

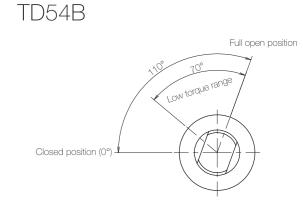
[mm]



### Opening angle

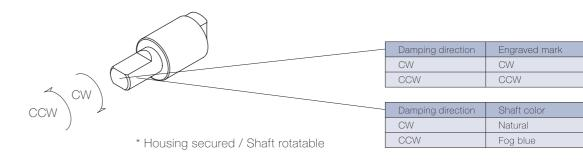
### TD54A

Full open position - Closed position (0°)



\* Shaft position at the time of shipping: Closed position

### Damping directions





#### Product lineup









TD56A

Product image

Torque [N·m] (lbf·in) Damping direction Product name

TD56A1-10K	0.98 (8.67)	
TD56A1-15K	1.47 (13.01)	
TD56A1-20K	1.96 (17.35)	CW
TD56A1-25K	2.45 (21.68)	
TD56A1-30K	2.94 (26.02)	

	10000	
_		_

Product name	Torque [N·m] (lbf·in)	Damping direction
TD56B1-10K	0.98 (8.67)	
TD56B1-15K	1.47 (13.01)	
TD56B1-20K	1.96 (17.35)	CCW
TD56B1-25K	2.45 (21.68)	
TD56B1-30K	2.94 (26.02)	

- High rigidity achieved by the use of zinc alloy

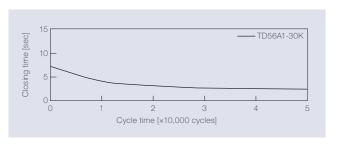
- Using the attachment, the form of TD56 will be

- Superior damping responsiveness

The products with the attachment have "-AT" at the end of the product name.

### Product specifications

#### Durability



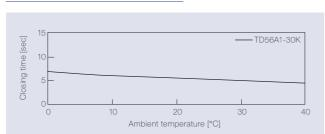
Torque	2.94 N·m (26.02 lbf·in)
Radial load	N/A
Angle range of closing time	70 to 0 deg.
Temperature	23 ± 2°C (73.4 ± 35.6°F)
Durability	50,000 cycles

#### Temperature characteristics

Features

- The thin shaft

the same as TD99



Measured according to the performance management testing method shown below after leaving in each designated ambient temperature for over one hour.

#### Performance management testing method

As the torque of partial rotation angle dampers is not consistent, the closing time measurement jig is used for the performance tests.

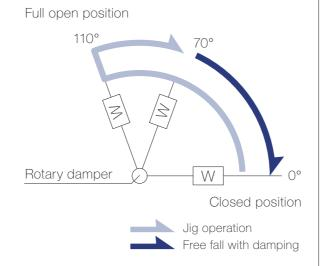
#### [Operation during measurement]

(Secures the housing of a rotary damper and moves its shaft) All rotary dampers are managed by the following closing time test.

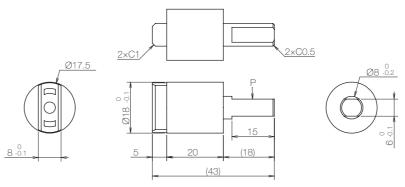
Test mode [110°  $\rightarrow$  70° (Pause)  $\rightarrow$  (Free fall with damping)  $\rightarrow$  0°] \* Horizontal plane: 0°

#### Inspection specification before shipping

Туре	Preset torque [N·m] (lbf·in)	Closing time
10K	0.98 (8.67)	
15K	1.47 (13.01)	
20K	1.96 (17.35)	3 to 10 sec
25K	2.45 (21.68)	
30K	2.94 (26.02)	



### Product information



\* General tolerance: ±0.3

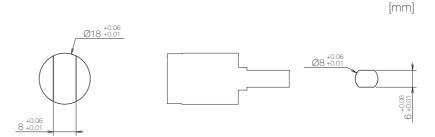
[mm]

- Opening angle: 110°
- Product weight: Approx. 30 g
- Allowable radial load (P): 29.4 N

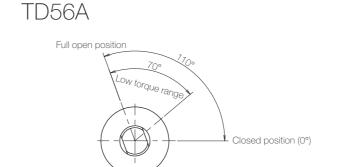
#### Main materials

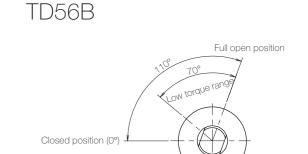
Housing	Zinc alloy (ZDC)
Cap	Zinc alloy (ZDC)
Ring screw	Zinc alloy (ZDC)

### Dimensions related to mounting



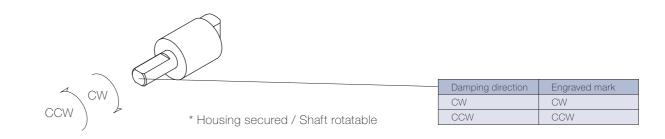
### Opening angle





\* Shaft position at the time of shipping: Closed position

### Damping directions





#### Product lineup











TD99A Product image

Product name	Torque [N·m] (lbf·in)	Damping direction	Shaft color
TD99A1-10K	0.98 (8.67)		
TD99A1-15K	1.47 (13.01)	CW	Natural

#### Features

- Made with chemical-resistant PBT plastic is used
- Best-selling products
- The most popular damper design
- TD99 series is identifiable by the shaft color

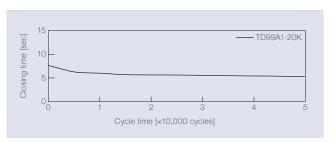
Product name	Torque [N·m] (lbf·in)	Damping direction	Shaft color
TD99B1-10K	0.98 (8.67)		
TD99B1-15K	1.47 (13.01)	CCW	Black
TD99B1-20K	1.96 (17.35)		

### Product specifications

1.96 (17.35)

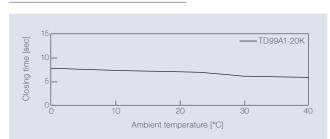
#### Durability

TD99A1-20K



Torque	1.96 N·m (17.35 lbf·in)
- 4	1.90 14 111 (17.00 101 111)
Radial load	N/A
Angle range of closing time	70 to 0 deg.
Temperature	23 ± 2°C (73.4 ± 35.6°F)
Durability	50,000 cycles

#### Temperature characteristics



Measured according to the performance management testing method shown below after leaving in each designated ambient temperature for over one hour.

#### Performance management testing method

As the torque of partial rotation angle dampers is not consistent, the closing time measurement jig is used for the performance tests.

#### [Operation during measurement]

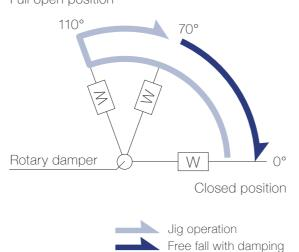
(Secures the housing of a rotary damper and moves its shaft) All rotary dampers are managed by the following closing time test.

Test mode [110°  $\rightarrow$  70° (Pause)  $\rightarrow$  (Free fall with damping)  $\rightarrow$  0°] \* Horizontal plane: 0°

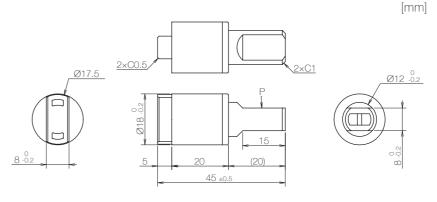
Inspection specification before shipping

Туре	Preset torque [N·m] (lbf·in)	Closing time	
10K	0.98 (8.67)	5 to 15 sec	
15K	1.47 (13.01)	5 10 15 Sec	
20K	1.96 (17.35)	3 to 12 sec	

#### Full open position



#### Product information



\* General tolerance: ±0.3

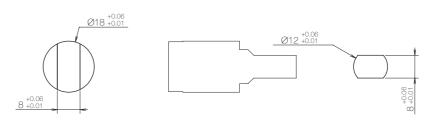
- Opening angle: 110°
- Product weight: Approx. 10 g
- Allowable radial load (P): 29.4 N

#### Main materials

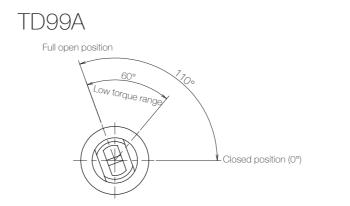
Housing	Plastic (PBT)
Сар	Plastic (PBT)
Shaft	Plastic (PBT)

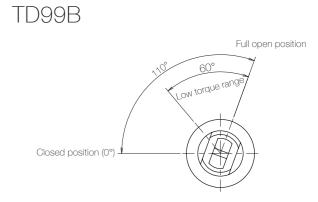
### Dimensions related to mounting

[mm]



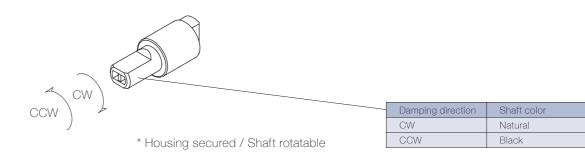
### Opening angle





\* Shaft position at the time of shipping: Closed position

### Damping directions





#### Product lineup









Features

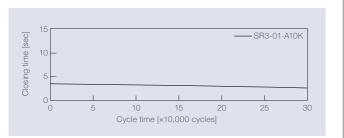
- Automatic torque adjustment (Applicable to 1 N·m or smaller)
- Small variation in closing time
- Durable for 300,000 cycles

Product name	Torque [N·m] (lbf·in)	Damping direction
SR3-01-A10K	1.0 (8.85)	CW

Product name	Torque [N·m] (lbf·in)	Damping direction
SR3-02-B10K	1.0 (8.85)	CCW

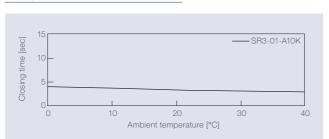
### Product specifications

#### Durability



Torque	1.0 N·m (8.85 lbf·in)
Radial load	N/A
Angle range of closing time	70 to 0 deg.
Temperature	23 ± 2°C (73.4 ± 35.6°F)
Durability	300,000 cycles

#### Temperature characteristics



Measured according to the performance management testing method shown below after leaving in each designated ambient temperature for over one hour.

#### Performance management testing method

As the torque of partial rotation angle dampers is not consistent, the closing time measurement jig is used for the performance tests.

#### [Operation during measurement]

(Secures the housing of a rotary damper and moves its shaft) All rotary dampers are managed by the following closing time test.

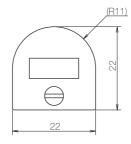
Test mode [120°  $\rightarrow$  70° (Pause)  $\rightarrow$  (Free fall with damping)  $\rightarrow$  0°] \* Horizontal plane: 0°

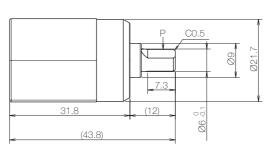


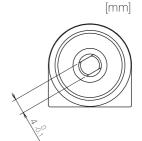
#### Inspection specification before shipping

Туре	Preset torque [N·m] (lbf·in)	Closing time
10K	1.0 (8.85)	1.5 to 6 sec

### Product information







- Opening angle: 120°
- Product weight: Approx. 60 g
- Allowable radial load (P): 29.4 N

#### Main materials

onstant damping	Housing	Zinc alloy (ZDC)
	Cap	Zinc alloy (ZDC)
	Shaft	Stainless steel (SUS)
* General tolerance: ±0.2	Screw	Zinc alloy (ZDC)

luct name	Torque [N·m] (lbf·in)	Damping direction	

Dimensions related to mounting

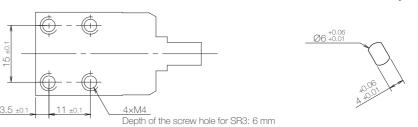
speed through automatic torque adjustment.

Typical rotary dampers operate faster when the torque from the application

is lower than the preset torque. However, SR3 maintains a constant damping

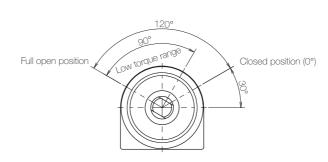
is higher than the preset torque and slower when the torque from the application

[mm]

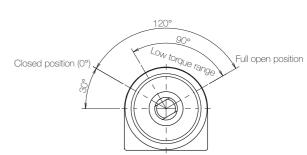


### Opening angle

SR3-01-A

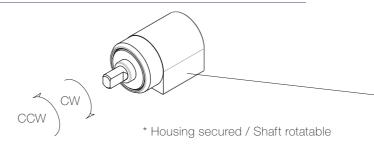


SR3-02-B



\* Shaft position at the time of shipping: Closed position

### Damping directions



1	Damping direction	Printed mark
	CW	R
	CCW	L

#### Product lineup









Features

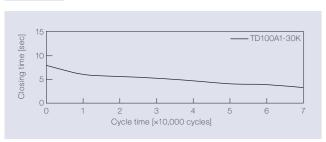
- -High torque with Ø 16 mm damper (Up to 3 N·m)
- -High rigidity achieved by the use of zinc alloy for the shaft
- -Adding an option, quick release system: SR14, makes it easy to attach/detach the rotary damper

Product name	Torque [N·m] (lbf·in)	Damping direction	Cap color
TD100A1-10K	1.0 (8.85)		
TD100A1-15K	1.5 (13.28)		
TD100A1-20K	2.0 (17.70)	CW	Natural
TD100A1-25K	2.5 (22.13)		
TD100A1-30K	3.0 (26.55)		

Product name	Torque [N·m] (lbf·in)	Damping direction	Cap color
TD100B1-10K	1.0 (8.85)		
TD100B1-15K	1.5 (13.28)		
TD100B1-20K	2.0 (17.70)	CCW	Black
TD100B1-25K	2.5 (22.13)		
TD100B1-30K	3.0 (26.55)		

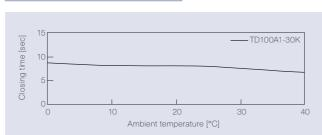
### Product specifications

#### Durability



Torque	3.0 N·m (26.55 lbf·in)
Radial load	N/A
Angle range of closing time	70 to 0 deg.
Temperature	23 ± 2°C (73.4 ± 35.6°F)
Durability	70,000 cycles

#### Temperature characteristics



Measured according to the performance management testing method shown below after leaving in each designated ambient temperature for over one hour.

#### Performance management testing method

As the torque of partial rotation angle dampers is not consistent, the closing time measurement jig is used for the performance tests.

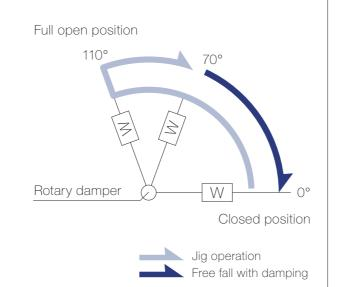
#### [Operation during measurement]

(Secures the housing of a rotary damper and moves its shaft) All rotary dampers are managed by the following closing time test.

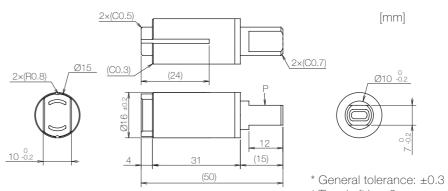
Test mode [110°  $\rightarrow$  70° (Pause)  $\rightarrow$  (Free fall with damping)  $\rightarrow$  0°] \* Horizontal plane: 0°

Inspection specification before shipping

Preset torque [N·m](lbf·in)	Closing time
1.0 (8.85)	
1.5 (13.28)	
2.0 (17.70)	3 to 12 sec
2.5 (22.13)	
3.0 (26.55)	
	1.0 (8.85) 1.5 (13.28) 2.0 (17.70) 2.5 (22.13)



#### Product information



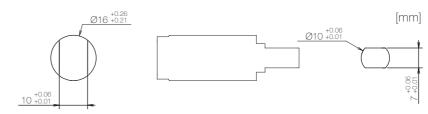
- -Opening angle: 110°
- -Product weight: Approx. 22 g
- -Allowable radial load (P): 19.6 N

#### Main materials

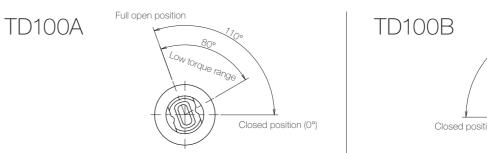
Housing	Plastic (PBT)	
Cap	Plastic (PBT)	
Shaft	Zinc alloy (ZDC)	

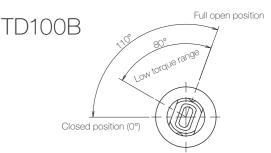
\* The shaft has 2 grooves which identify the damping direction.

### Dimensions related to mounting



#### Opening angle

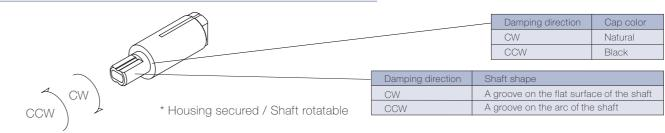




\*Shaft position at the time of shipping: Closed position

### Damping directions

Rotation directions of the shaft to which torque is applied



### Option (SR14)



SR14 is the quick release system that can be attached to and detached from the pin. It can be attached to the shaft with a single touch, and pressing the button detaches it from the pin easily. PBT plastic is used to ensure chemical resistance.



-Product weight: Approx. 6 g

#### Main materials

Case	Plastic (PBT)
Button	Plastic (PBT)

#### Product lineup



TD112A1-30K 3.0 (26.55)









Product name	Torque [N·m] (lbf·in)	Damping direction	Cap color
TD112A1-15K	1.5 (13.28)		
TD112A1-20K	2.0 (17.70)	CW	Natural
TD112A1-25K	2.5 (22.13)	OVV	INGLUIAI

Torque [N·m] (lbf·in) Damping direction Cap color Product name TD112B1-15K 1.5 (13.28) TD112B1-20K 2.0 (17.70)

the same as TD99

- High torque up to 3 N·m

Features

TD112B1-25K	2.5 (22.13)	CCVV	DIACK
TD112B1-30K	3.0 (26.55)		

- Compact design made with zinc alloy

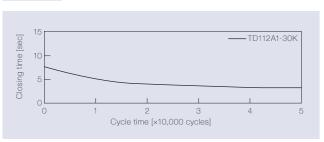
Shaft is thinner than that of plastic rotary dampers - High rigidity achieved by the use of zinc alloy

- Using the attachment, the form of TD112 will be

Long shaft is also available (Shaft length 15mm → 22mm) The products with the attachment have "-AT1" at the end of the product name.

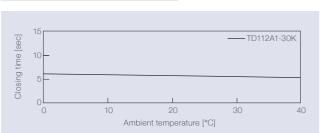
### Product specifications

#### Durability



Torque	3.0 N·m (26.55 lbf·in)
Radial load	N/A
Angle range of closing time	70 to 0 deg.
Temperature	23 ± 2°C (73.4 ± 35.6°F)
Durability	50,000 cycles

#### Temperature characteristics



Measured according to the performance management testing method shown below after leaving in each designated ambient temperature for over one hour.

#### Performance management testing method

As the torque of partial rotation angle dampers is not consistent, the closing time measurement jig is used for the performance tests.

#### [Operation during measurement]

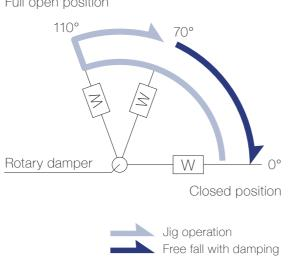
(Secures the housing of a rotary damper and moves its shaft) All rotary dampers are managed by the following closing time test.

Test mode [110°  $\rightarrow$  70° (Pause)  $\rightarrow$  (Free fall with damping)  $\rightarrow$  0°] \* Horizontal plane: 0°

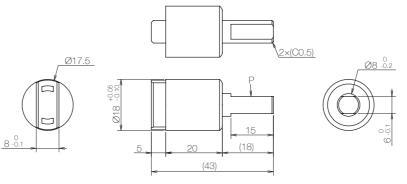
#### Inspection specification before shipping

Туре	Preset torque [N·m] (lbf·in)	Closing time	
15K	1.5 (13.28)		
20K	2.0 (17.70)	3 to 10 sec	
25K	2.5 (22.13)	3 to 10 sec	
30K	3.0 (26.55)		

### Full open position



#### Product information



\* General tolerance: ±0.3

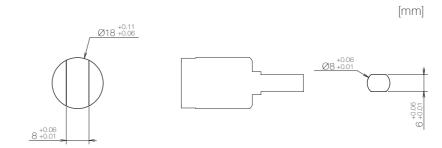
[mm]

- Opening angle: 110°
- Product weight: Approx. 30 g
- Allowable radial load (P): 19.6 N

#### Main materials

Housing	Zinc alloy(ZDC)
Сар	Plastic (PBT)
Shaft	Zinc alloy (ZDC)

### Dimensions related to mounting



### Opening angle



\* Shaft position at the time of shipping: Closed position

### Damping directions



#### Product lineup









Product image

TD118A

-		
-	1	

(3.5 N·m) among our plastic rotary dampers Outer diameter of Ø 19 mm

Features

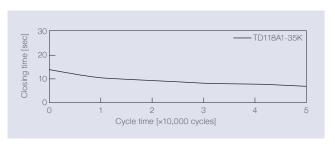
Product name	Torque [N·m] (lbf·in)	Damping direction
TD118A1-15K	1.5 (13.28)	
TD118A1-20K	2.0 (17.70)	
TD118A1-25K	2.5 (22.13)	CW
TD118A1-30K	3.0 (26.55)	
TD118A1-35K	3.5 (30.98)	

Product name	Torque [N·m] (lbf·in)	Damping direction
TD118B1-15K	1.5 (13.28)	
TD118B1-20K	2.0 (17.70)	
TD118B1-25K	2.5 (22.13)	CCW
TD118B1-30K	3.0 (26.55)	
TD118B1-35K	3.5 (30.98)	

- The products with the highest torque

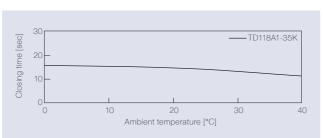
### Product specifications

#### Durability



Torque	3.5 N·m (30.98 lbf·in)
Radial load	N/A
Angle range of closing time	70 to 0 deg.
Temperature	23 ± 2°C (73.4 ± 35.6°F)
Durability	50,000 cycles

#### Temperature characteristics



Measured according to the performance management testing method shown below after leaving in each designated ambient temperature for over one hour.

#### Performance management testing method

As the torque of partial rotation angle dampers is not consistent, the closing time measurement jig is used for the performance tests.

#### [Operation during measurement]

(Secures the housing of a rotary damper and moves its shaft) All rotary dampers are managed by the following closing time test.

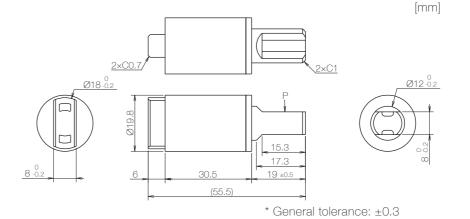
Test mode [110°  $\rightarrow$  70° (Pause)  $\rightarrow$  (Free fall with damping)  $\rightarrow$  0°] \* Horizontal plane: 0°

#### Inspection specification before shipping

Туре	Preset torque [N·m](lbf·in)	Closing time
15K	1.5 (13.28)	
20K	2.0 (17.70)	
25K	2.5 (22.13)	6 to 20 sec
30K	3.0 (26.55)	
35K	3.5 (30.98)	



#### Product information



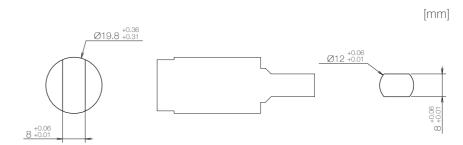
- Opening angle: 110°

- Product weight: Approx. 16 g
- Allowable radial load (P): 19.6 N

#### Main materials

Housing	Plastic (PBT)
Сар	Plastic (PBT)
Shaft	Plastic (PA)

### Dimensions related to mounting



### Opening angle



\* Shaft position at the time of shipping: Closed position

#### Damping directions





#### Product lineup









- Made with super engineering plastic (PEI)
- Wide temperature range for operation (-5°C to 80°C)
- Made with chemical-resistant
- Highest torque with Ø 20 mm damper (Up to 4 N·m)

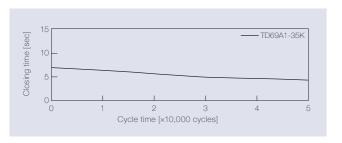
Product image TD69A Operating temperature range [°C](°F) Torque [N·m] (lbf·in) Damping Product name 1.5 (13.28) TD69A1-15K TD69A1-20K -5 to 80 (23 to 176) TD69A1-25K 2.5 (22.13) CW TD69A1-30K 3.0 (26.55) TD69A1-35K 3.5 (30.98) -5 to 50 (23 to 122) 4.0 (35.40) 0 to 40 (32 to 104)

		_	_	_	
1					
			С	)rc	

Product name	Torque [N·m] (lbf·in)	Damping direction	Operating temperature range [°C](°F)
TD69B1-15K	1.5 (13.28)		
TD69B1-20K	2.0 (17.70)	CCW	-5 to 80 (23 to 176)
TD69B1-25K	2.5 (22.13)		-5 10 60 (25 10 176)
TD69B1-30K	3.0 (26.55)	OOVV	
TD69B1-35K	3.5 (30.98)		-5 to 50 (23 to 122)
TD69B1-40K	4.0 (35.40)		0 to 40 (32 to 104)

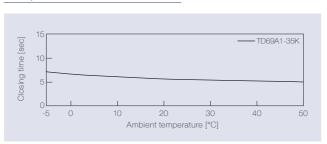
### Product specifications

#### Durability



Torque		3.5 N·m (30.98 lbf·in)	
Radial load		N/A	
Angle range of closing time		70 to 0 deg.	
Temperature		23 ± 2°C (73.4 ± 35.6°F)	
Durability	Excluding TD69A1/B1-40K	50,000 cycles	
Durability	TD69A1/B1-40K	20,000 cycles	

#### Temperature characteristics



Measured according to the performance management testing method shown below after leaving in each designated ambient temperature for over one hour.

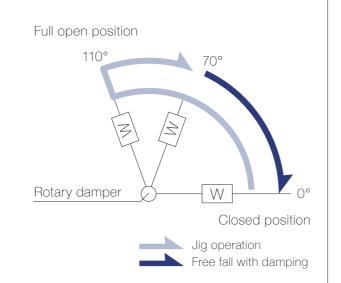
#### Performance management testing method

As the torque of partial rotation angle dampers is not consistent, the closing time measurement jig is used for the performance tests. [Operation during measurement]

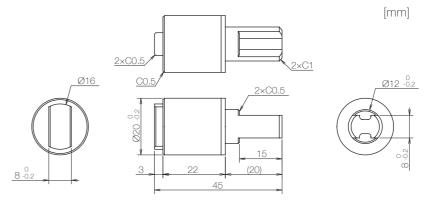
(Secures the housing of a rotary damper and moves its shaft) All rotary dampers are managed by the following closing time test. Test mode [110°  $\rightarrow$  70° (Pause)  $\rightarrow$  (Free fall with damping)  $\rightarrow$  0°] \* Horizontal plane: 0°

Inspection specification before shipping

mepeedari epeemeaari serere empping		
Туре	Preset torque [N·m] (lbf·in)	Closing time
15K	1.5 (13.28)	
20K	2.0 (17.70)	
25K	2.5 (22.13)	3 to 12 sec
30K	3.0 (26.55)	3 10 12 860
35K	3.5 (30.98)	
40K	4.0 (35.40)	



#### Product information



\* General tolerance: ±0.3

- Opening angle: 110°
- Product weight: Approx. 12 g
- Allowable radial load (P): 29.4 N

#### Main materials

Housing	Plastic (PEI)
Cap	Plastic (PEI)
Shaft	Plastic (PEI)

### Dimensions related to mounting

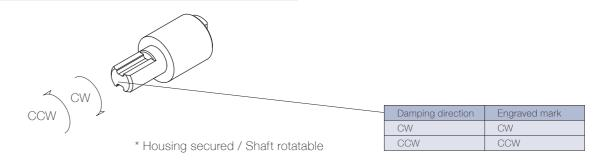


### Opening angle



\* Shaft position at the time of shipping: Closed position

### Damping directions





#### Product lineup







TD22A

Product image

Product name	Torque [N·m] (lbf·in)	Damping direction
TD22A1-25K	2.45 (21.68)	
TD22A1-35K	3.43 (30.36)	CW
TD22A1-40K	3.92 (34.69)	

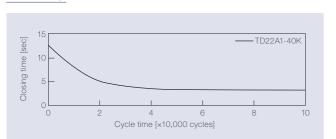
#### Features

- Slim design with long mounting shaft
- Outer diameter of Ø 16.2 mm
- High torque (Up to 4 N·m)
- Durable for 100,000 cycles
- Wide temperature range for operation (-10°C to 40°C)

Product name	Torque [N·m] (lbf·in)	Damping direction
TD22B1-25K	2.45 (21.68)	
TD22B1-35K	3.43 (30.36)	CCW
TD22B1-40K	3.92 (34.69)	

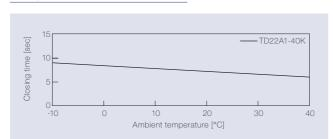
### Product specifications

#### Durability



Torque	3.92 N·m (34.69 lbf·in)
Radial load	N/A
Angle range of closing time	70 to 0 deg.
Temperature	23 ± 2°C (73.4 ± 35.6°F)
Durability	100,000 cycles

#### Temperature characteristics



Measured according to the performance management testing method shown below after leaving in each designated ambient temperature for over one hour.

#### Performance management testing method

As the torque of partial rotation angle dampers is not consistent, the closing time measurement jig is used for the performance tests. Full open position

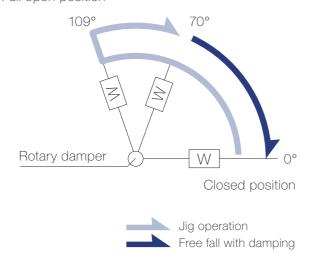
#### [Operation during measurement]

(Secures the housing of a rotary damper and moves its shaft) All rotary dampers are managed by the following closing time test.

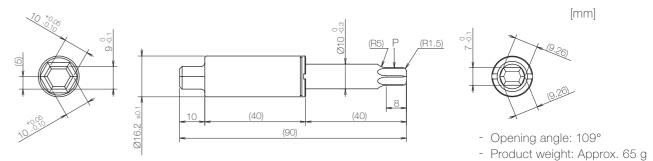
Test mode [ $109^{\circ} \rightarrow 70^{\circ}$  (Pause)  $\rightarrow$  (Free fall with damping)  $\rightarrow 0^{\circ}$ ] \* Horizontal plane: 0°

#### Inspection specification before shipping

Туре	Preset torque [N·m] (lbf·in)	Closing time
25K	2.45 (21.68)	
35K	3.43 (30.36)	4 to 18 sec
40K	3.92 (34.69)	



### Product information



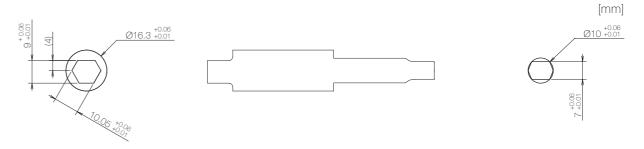
\* General tolerance: ±0.2

Main materials

Housing	Zinc alloy (ZDC)	
Ring screw	Stainless steel (SUS)	
Shaft	Zinc alloy (ZDC)	

- Allowable radial load (P): 19.6 N

### Dimensions related to mounting

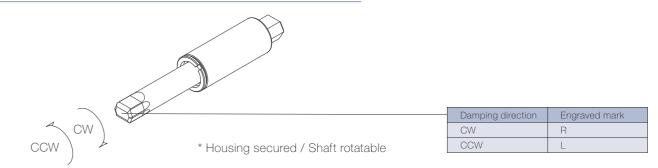


### Opening angle



\* Shaft position at the time of shipping: Closed position

### Damping directions



#### Product lineup









Features

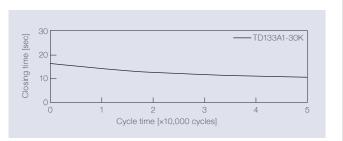
- Replaceable design with TD69
- Zinc alloy is applied for the shaft
- High torque with Ø 20 mm damper (Up to 3 N·m)

Product name	Torque [N·m] (lbf·in)	Damping direction
TD133A1-30K	3.0 (26.55)	CW

Product name	Torque [N·m] (lbf·in)	Damping direction
TD133B1-30K	3.0 (26.55)	CCW

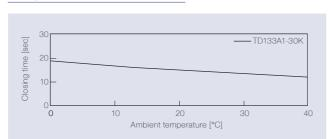
### Product specifications

#### Durability



Torque	3.0 N·m (26.55 lbf·in)
Radial load	N/A
Angle range of closing time	70 to 0 deg.
Temperature	23 ± 2°C (73.4 ± 35.6°F)
Durability	50,000 cycles

#### Temperature characteristics



Measured according to the performance management testing method shown below after leaving in each designated ambient temperature for over one hour.

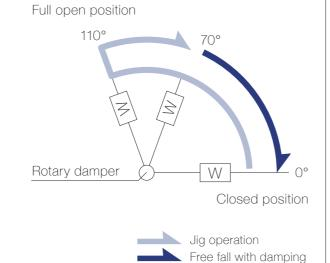
### Performance management testing method

As the torque of partial rotation angle dampers is not consistent, the closing time measurement jig is used for the performance tests.

#### [Operation during measurement]

(Secures the housing of a rotary damper and moves its shaft) All rotary dampers are managed by the following closing time test.

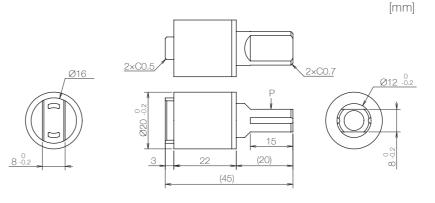
Test mode [110°  $\rightarrow$  70° (Pause)  $\rightarrow$  (Free fall with damping)  $\rightarrow$  0°] \* Horizontal plane: 0°



#### Inspection specification before shipping

Type	Preset torque [N·m] (lbf·in)	Closing time
30K	3.0 (26.55)	5 to 20 sec

#### Product information



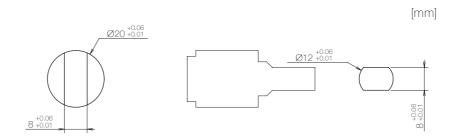
\* General tolerance: ±0.3

- Opening angle: 110°
- Product weight: Approx. 30 g
- Allowable radial load (P): 29.4 N

#### Main materials

Housing	Plastic (PBT)
Сар	Plastic (PBT)
Shaft	Zinc alloy (ZDC)

### Dimensions related to mounting

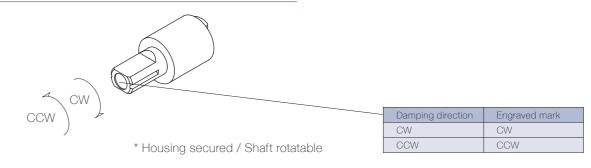


### Opening angle



<sup>\*</sup> Shaft position at the time of shipping: Open position

### Damping directions



#### Product lineup









Features

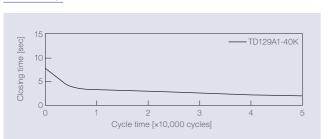
- Highest torque with Ø 16 mm damper (Up to 4 N·m)
- High rigidity achieved by the use of zinc alloy

Product name	Torque [N·m] (lbf·in)	Damping direction
TD129A1-35K	3.5 (30.98)	CW
TD129A1-40K	4.0 (35.40)	OVV

Product name	Torque [N·m] (lbf·in)	Damping direction
TD129B1-35K	3.5 (30.98)	CCW
TD129B1-40K	4.0 (35.40)	CCVV

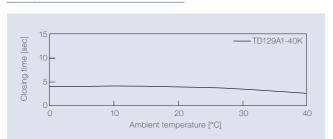
### Product specifications

#### Durability



Torque	4.0 N·m (35.40 lbf·in)
Radial load	N/A
Angle range of closing time	70 to 0 deg.
Temperature	23 ± 2°C (73.4 ± 35.6°F)
Durability	50,000 cycles

#### Temperature characteristics



Measured according to the performance management testing method shown below after leaving in each designated ambient temperature for over one hour.

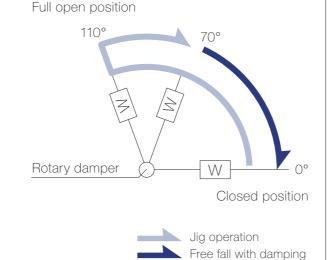
#### Performance management testing method

As the torque of partial rotation angle dampers is not consistent, the closing time measurement jig is used for the performance tests.

#### [Operation during measurement]

(Secures the housing of a rotary damper and moves its shaft) All rotary dampers are managed by the following closing time test.

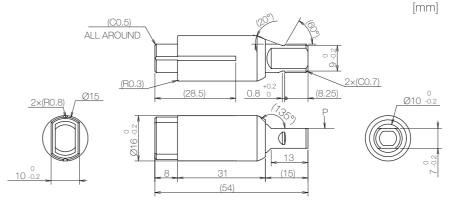
Test mode [110°  $\rightarrow$  70° (Pause)  $\rightarrow$  (Free fall with damping)  $\rightarrow$  0°] \* Horizontal plane: 0°



#### Inspection specification before shipping

Туре	Preset torque [N·m] (lbf·in)	Closing time
35K	3.5 (30.98)	5 to 15 sec
40K	4.0 (35.40)	3 to 15 sec

### Product information



- Opening angle: 110°
- Product weight: Approx. 35 g
- Allowable radial load (P): 19.6 N

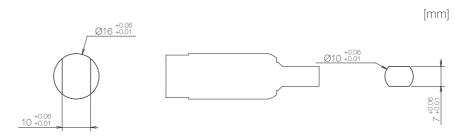
#### Main materials

Housing	Zinc alloy (ZDC)
Cap	Plastic (PBT)
Shaft	Zinc alloy (ZDC)

\* General tolerance: ±0.3

\* The shaft has 2 grooves which identify the damping direction.

### Dimensions related to mounting

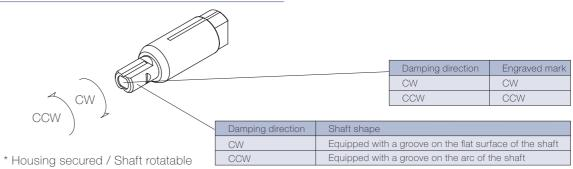


### Opening angle



<sup>\*</sup> Shaft position at the time of shipping: Closed position

### Damping directions





### Product lineup





Mounting part

Product image

Black Gold OWhite Silver

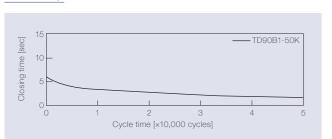
Product name	Torque [N·m] (lbf·in)	Damping direction
TD90B1-35K	3.5 (30.98)	COM
TD90B1-50K	5.0 (44.25)	CCW

#### Features

- This product has been developed for additional mounting on piano key lids without damping function
- Removing the load returns the arm to its default position automatically
- 4 color variations are available

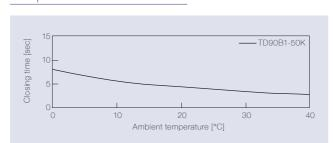
### Product specifications

#### Durability



Torque	5.0 N·m (44.25 lbf·in)
Radial load	N/A
Angle range of closing time	70 to 0 deg.
Temperature	23 ± 2°C (73.4 ± 35.6°F)
Durability	50,000 cycles

#### Temperature characteristics



Measured according to the performance management testing method shown below after leaving in each designated ambient temperature for over one hour.

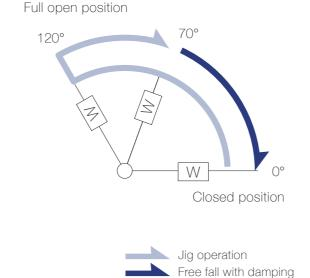
#### Performance management testing method

As the torque of partial rotation angle dampers is not consistent, the closing time measurement jig is used for the performance tests.

#### [Operation during measurement]

(Secures the housing of a rotary damper and moves its shaft) All rotary dampers are managed by the following closing time test.

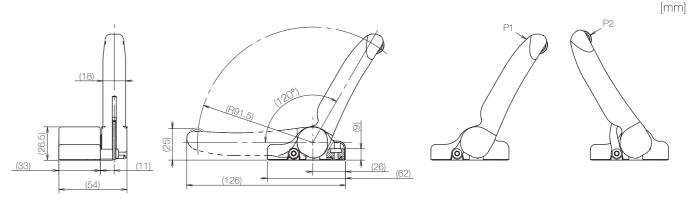
Test mode [120°  $\rightarrow$  70° (Pause)  $\rightarrow$  (Free fall with damping)  $\rightarrow$  0°] \* Horizontal plane: 0°



#### Inspection specification before shipping

Туре	Preset torque [N·m] (lbf·in)	Closing time
35K	3.5 (30.98)	2 to 10 sec
50K	5.0 (44.25)	2 to 7 sec

### Product information



- Opening angle: 120°
- (The arm returns from the closed position to the 90° or larger position automatically)
- Product weight: Approx. 124 g
- Allowable radial load: (P1) 50 N, (P2) 45 N
- \* General tolerance: ±0.3

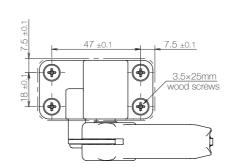
Opening angle

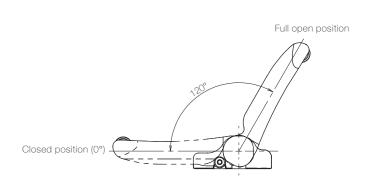
#### Main materials

Rotary dampers	Plastic (POM)
Rotary dampers cover	Plastic (ABS)
Arm	Zinc alloy (ZDC)
Arm-cover	Plastic (ABS)

### Dimensions related to mounting

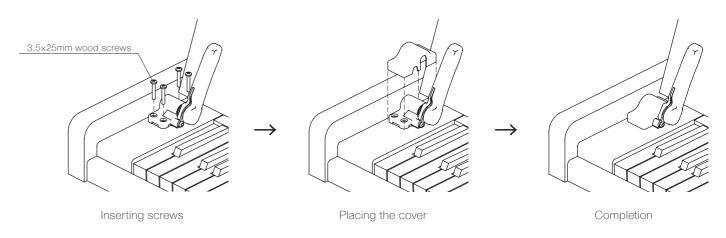
### [mm]





\* Arm position at the time of shipping: Open position

### Mounting method with screws (Sold separately)



#### Attention

- Install the damper (TD90) in the position where the key-block operates correctly.
- Be careful not to damage the damper (TD90) or the piano when installing the damper (TD90) on the piano.
- Secure the damper in the position where the arm-cover does not hit a fall board.
- By separating the installation position from the rotation axis of a fall board, the closing time of a fall board becomes longer.



Torque [N·m] (lbf·in)

4.90 (43.37)

6.86 (60.72)

8.83 (78.15)

### RoHS compliant

#### Product lineup









Features

- High rigidity achieved by the use of zinc alloy
- Higher torque with horizontal use dampers (Up to 8.8 N·m)
- Superior damping responsiveness

Product image

TD42A

Dampin

direction	F
	Т
	Т

Product name	Torque [N·m] (lbf·in)	Damping direction
TD42B2-50K	4.90 (43.37)	
TD42B2-70K	6.86 (60.72)	CCW
TD42B2-90K	8.83 (78.15)	

### Product specifications

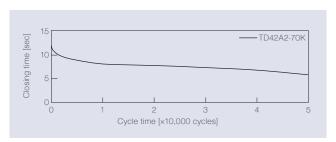
#### Durability

Product name

TD42A2-50K

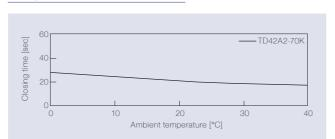
TD42A2-70K

TD42A2-90K



Torque		6.86 N·m (60.72 lbf·in)	
Radial load		N/A	
Angle range of closing time		60 to -30 deg.	
Temperature 23 ± 2°C (73.4 ±		23 ± 2°C (73.4 ± 35.6°F)	
Durability	Excluding TD42A2/B2-90K	50,000 cycles	
Durability	TD42A2/B2-90K	30,000 cycles	

#### Temperature characteristics



Measured according to the performance management testing method shown below after leaving in each designated ambient temperature for over one hour.

#### Performance management testing method

As the torque of partial rotation angle dampers is not consistent, the closing time measurement jig is used for the performance tests.

#### [Operation during measurement]

(Secures the housing of a rotary damper and moves its shaft) All rotary dampers are managed by the following closing time test.

Test mode  $[90^{\circ} \rightarrow 60^{\circ} \text{ (Pause)} \rightarrow \text{(Free fall with damping)} \rightarrow -30^{\circ}]$ \* Horizontal plane: 0°

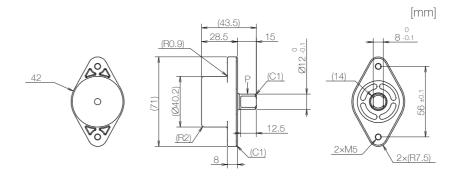
Inspection specification before shipping

Туре	Preset torque [N·m] (lbf·in)	Closing time
50K	4.90 (43.37)	
70K	6.86 (60.72)	5 to 25 sec
90K	8.83 (78.15)	

# Full open position Rotary damper Closed position Jig operation

Free fall with damping

#### Product information



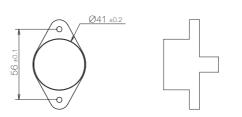
\* General tolerance: ±0.2

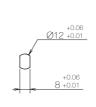
- Opening angle: 120°
- Product weight: Approx. 220 g
- Allowable radial load (P): 9.8 N

#### Main materials

Housing	Zinc alloy (ZDC)
Ring screw	Zinc alloy (ZDC)
Shaft	Zinc alloy (ZDC)

### Dimensions related to mounting

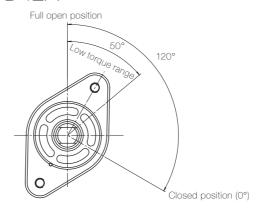


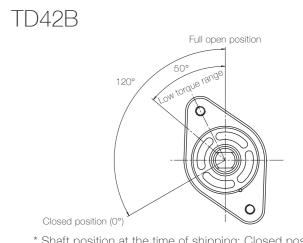


[mm]

### Opening angle

### TD42A

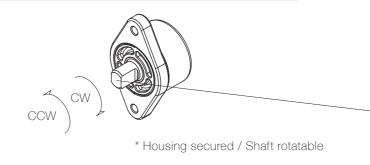




\* Shaft position at the time of shipping: Closed position

### Damping directions

Rotation directions of the shaft to which torque is applied



Engraved mark Damping direction CW CW CCW CCW

#### Product lineup



Product image

#### Features

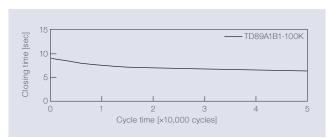
- TD89 generates a torque of 10 N·m, which is the largest among our products
- The hinge type design facilitates easy mounting
- Its exterior is made of stainless steel and painted zinc alloy
- The shaft is chromate-treated to prevent rust

Product name	Torque [N·m] (lbf·in)	Damping direction
TD89A1B1-50K	5.0 (44.25)	Unidirectional

Product name	Torque [N·m] (lbf·in)	Damping direction
TD89A1B1-100K	10.0 (88.51)	Unidirectional

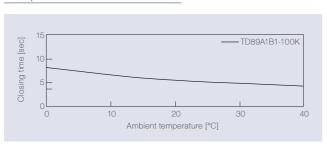
### Product specifications

#### Durability



Torque	10.0 N·m (88.51 lbf·in)
Radial load	N/A
Angle range of closing time	70 to 0 deg.
Temperature	23 ± 2°C (73.4 ± 35.6°F)
Durability	50,000 cycles

#### Temperature characteristics



Measured according to the performance management testing method shown below after leaving in each designated ambient temperature for over one hour.

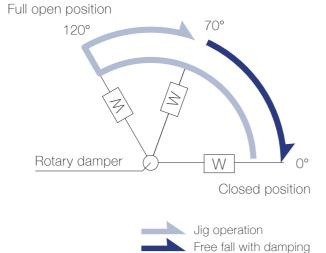
### Performance management testing method

As this product uses two rotary dampers, the damper performance of each rotary damper is checked before assembling them into a hinge form. As the torque of partial rotation angle dampers is not consistent, the closing time measurement jig is used for the performance tests.

#### [Operation during measurement]

(Secures the housing of a rotary damper and moves its shaft.) All rotary dampers are managed by the following closing time test.

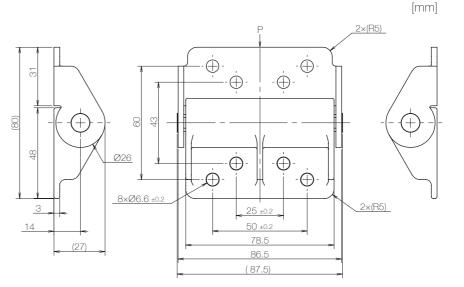
Test mode [120°  $\rightarrow$  70° (Pause)  $\rightarrow$  (Free fall with damping)  $\rightarrow$  0°] \* Horizontal plane: 0°



Inspection specification before shipping

Туре	Preset torque [N·m] (lbf·in)	Closing time
50K	5.0 (44.25)	3 to 12 sec
100K	10.0 (88.51)	3 10 12 500

### Product information



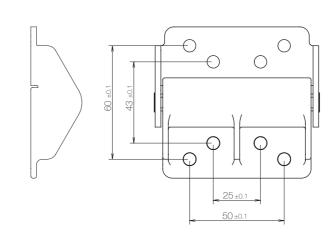
- \* General tolerance: ±0.5
- Opening angle: 120°
- Product weight: Approx. 365 g
- Allowable radial load (P): 58.8 N

#### Main materials

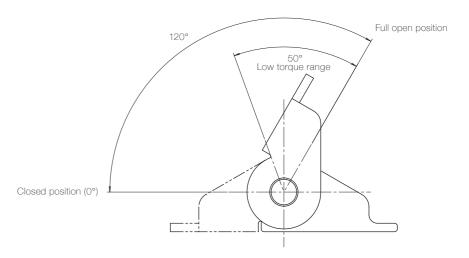
Hinge housing	Zinc alloy (ZDC)
Hinge bracket	Stainless steel (SUS)

### Dimensions related to mounting

[mm]



### Opening angle



\* Shaft position at the time of shipping: Closed position

#### Product lineup







TD75B

Product image TD75A

### Features

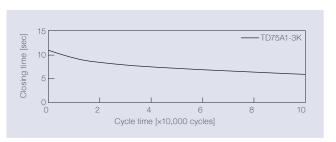
- The smallest vertical use damper (Ø 11 mm)
- Allowable opening angle of 180°
- Durable for 100,000 cycles

Product name	Torque [N·m] (lbf·in)	Damping direction
TD75A1-1K	0.10 (0.89)	
TD75A1-2K	0.20 (1.77)	CW
TD75A1-3K	0.29 (2.57)	

Product name	Torque [N·m] (lbf·in)	Damping direction
TD75B1-1K	0.10 (0.89)	
TD75B1-2K	0.20 (1.77)	CCW
TD75B1-3K	0.29 (2.57)	

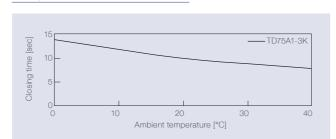
### Product specifications

#### Durability



Torque	0.29 N·m (2.57 lbf·in)
Radial load	N/A
Angle range of closing time	160 to 10 deg.
Temperature	23 ± 2°C (73.4 ± 35.6°F)
Durability	100,000 cycles

#### Temperature characteristics



Measured according to the performance management testing method shown below after leaving in each designated ambient temperature for over one hour.

### Performance management testing method

As the torque of partial rotation angle dampers is not consistent, the closing time measurement jig is used for the performance tests.

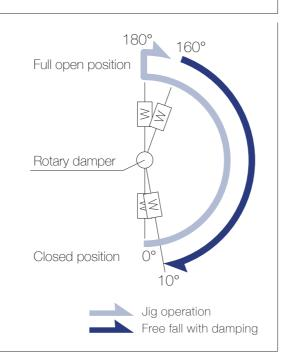
#### [Operation during measurement]

(Secures the housing of a rotary damper and moves its shaft) All rotary dampers are managed by the following closing time test.

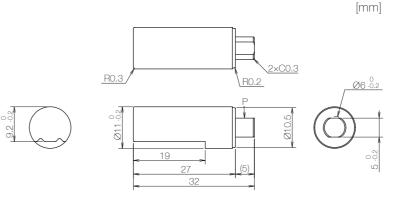
Test mode [ $180^{\circ} \rightarrow 160^{\circ}$  (Pause)  $\rightarrow$  (Free fall with damping)  $\rightarrow 10^{\circ}$ ] \* Horizontal plane: 90°

#### Inspection specification before shipping

Туре	Preset torque [N·m] (lbf·in)	Closing time
1K	0.10 (0.89)	
2K	0.20 (1.77)	5 to 15 sec
3K	0.29 (2.57)	



### Product information



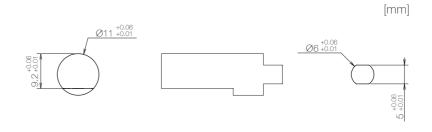
\* General tolerance: ±0.3

- Opening angle: 180°
- Product weight: Approx. 7 g
- Allowable radial load (P): 29.4 N


#### Main materials

Housing	Plastic (POM)
Cap	Plastic (POM)
Shaft	Zinc alloy (ZDC)

### Dimensions related to mounting

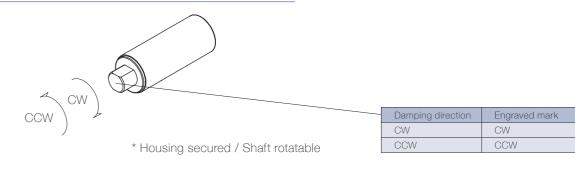


### Opening angle



<sup>\*</sup> Shaft position at the time of shipping: Closed position

### Damping directions





### Product lineup









CW

Damping direction

TD38A

Housing

Brown

Black

Purple

Product image

0.15 (1.33)

0.29 (2.57)

0.59 (5.22)

Cap

Black

Black

Black

٦	D38B

10	- Wide temperature range for operation (-15°C to 60°C )

Product name	Torque [N·m] (lbf·in)	Damping direction	Housing color	Cap color
TD38B1-1.5K(L)	0.15 (1.33)		Brown	Puple
TD38B1-3K(L)	0.29 (2.57)	CCW	Black	Puple
TD38B1-6K(L)	0.59 (5.22)		Purple	Puple

Longselling vertical use type rotary dampers

Allowable opening angle of 180°

Durable for 300,000 cycles

#### Product specifications

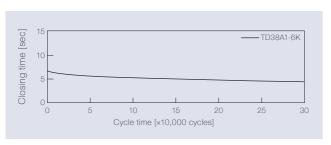
#### Durability

Product

TD38A1-1.5K(R)

TD38A1-3K(R)

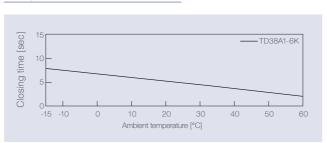
TD38A1-6K(R)



Torque	0.59 N·m (5.22 lbf·in)
Radial load	N/A
Angle range of closing time	160 to 10 deg.
Temperature	23 ± 2°C (73.4 ± 35.6°F)
Durability	300,000 cycles

#### Temperature characteristics

Features



Measured according to the performance management testing method shown below after leaving in each designated ambient temperature for over one hour.

#### Performance management testing method

As the torque of partial rotation angle dampers is not consistent the closing time measurement jig is used for the performance tests.

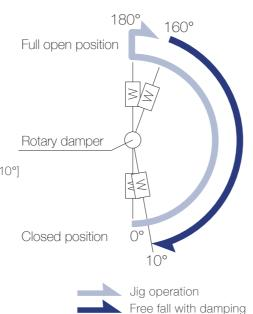
#### [Operation during measurement]

(Secures the housing of a rotary damper and moves its shaft.) All rotary dampers are managed by the following closing time test.

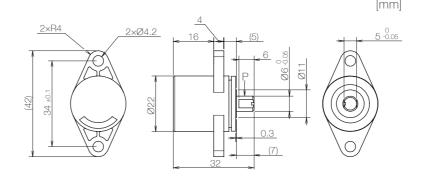
Durability test mode [ $160^{\circ} \rightarrow (\text{Free fall with damping}) \rightarrow 0^{\circ}]$ Shipping inspection mode [180°  $\rightarrow$  160° (Pause)  $\rightarrow$  (Free fall with damping)  $\rightarrow$  10°] \* Horizontal plane: 90°

#### Inspection specification before shipping

nopodici opodination boloro cripping		
Туре	Preset torque [N·m] (lbf·in)	Closing time
1.5K	0.15 (1.33)	
3K	0.29 (2.57)	2 to 10 sec
6K	0.59 (5.22)	



### Product information



\* General tolerance: ±0.3

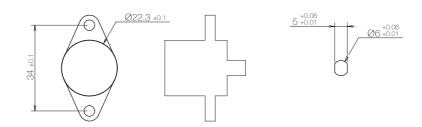
- Opening angle: 180°
- Product weight: Approx. 20 g
- Allowable radial load (P): 29.4 N

#### Main materials

Housing	Plastic (POM)	
Cap	Plastic (POM)	
Shaft	Zinc alloy (ZDC)	

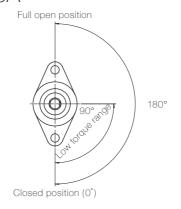
### Dimensions related to mounting

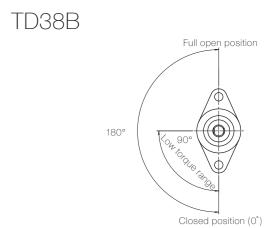
[mm]



### Opening angle

### TD38A





<sup>\*</sup> Shaft position at the time of shipping: Closed position

### Damping directions



Cap color
Black
Purple

<sup>\*</sup> Housing secured / Shaft rotatable



#### Product lineup









Features

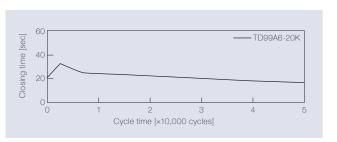
- The most popular damper design
- Vertical use version of TD99
- TD99 series is identifiable by the shaft color

Product name	Torque [N·m] (lbf·in)	Damping direction	Shaft color
TD99A6-10K	1.0 (8.85)		
TD99A6-15K	1.5 (13.28)	CW	Light blue
TD99A6-20K	2.0 (17.70)		

Product name	Torque [N·m] (lbf·in)	Damping direction	Shaft color
TD99B6-10K	1.0 (8.85)		
TD99B6-15K	1.5 (13.28)	CCW	Blue
TD99B6-20K	2.0 (17.70)		

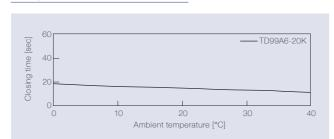
### Product specifications

#### Durability



Torque	2.0 N·m (17.70 lbf·in)	
Radial load	N/A	
Angle range of closing time	90 to 5 deg.	
Temperature	23 ± 2°C (73.4 ± 35.6°F)	
Durability	50,000 cycles	

#### Temperature characteristics



Measured according to the performance management testing method shown below after leaving in each designated ambient temperature for over one hour.

### Performance management testing method

As the torque of partial rotation angle dampers is not consistent, the closing time measurement jig is used for the performance tests.

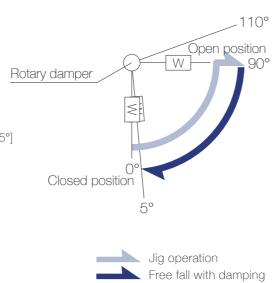
#### [Operation during measurement]

(Secures the housing of a rotary damper and moves its shaft) All rotary dampers are managed by the following closing time test.

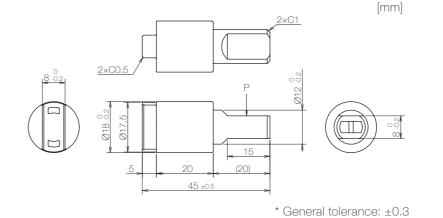
Durability test mode [5°  $\rightarrow$  90° (Pause)  $\rightarrow$  (Free fall with damping)  $\rightarrow$  5°] Shipping inspection mode  $[0^{\circ} \rightarrow 90^{\circ} \text{ (Pause)} \rightarrow \text{ (Free fall with damping)} \rightarrow 5^{\circ}]$ \* Horizontal plane: 90°



Туре	Preset torque [N·m] (lbf·in)	Closing time
10K	1.0 (8.85)	
15K	1.5 (13.28)	5 to 20 sec
20K	2.0 (17.70)	



#### Product information



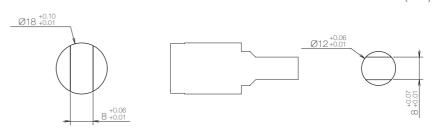
- Opening angle: 110°
- Product weight: Approx. 10 g
- Allowable radial load (P): 29.4 N

#### Main materials

Housing	Plastic (PBT)
Cap	Plastic (PBT)
Shaft	Plastic (PA)

### Dimensions related to mounting

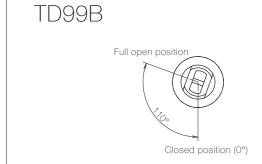
[mm]



### Opening angle

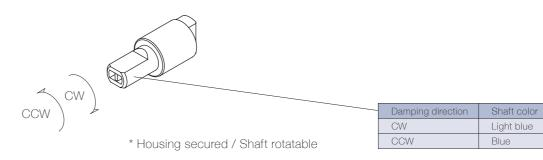
TD99A

Full open position Closed position (0°)



\* Shaft position at the time of shipping: Closed position

### Damping directions





#### Product lineup



Product image

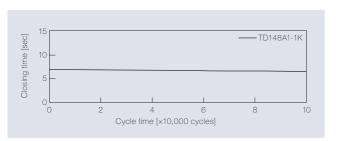
#### Features

- The form of the TD148 is symmetrical, so it can be inserted in either direction
- The smallest partial rotation angle damper (Ø 11 mm)
- Equal in shape to and different in operation feeling from TD73
- Best-selling products

Product name	Torque [N·m] (lbf·in)	Damping direction
TD148A1-1K	0.10 (0.89)	
TD148A1-2K	0.20 (1.77)	CW
TD148A1-3K	0.30 (2.66)	

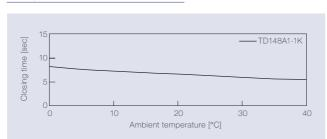
### Product specifications

#### Durability



Torque	0.10 N·m (0.89 lbf·in)	
Radial load	N/A	
Angle range of closing time	70 to 0 deg.	
Temperature	23 ± 2°C (73.4 ± 35.6°F)	
Durability	100,000 cycles	

#### Temperature characteristics



Measured according to the performance management testing method shown below after leaving in each designated ambient temperature for over one hour.

### Performance management testing method

As the torque of partial rotation angle dampers is not consistent, the closing time measurement jig is used for the performance tests.

#### [Operation during measurement]

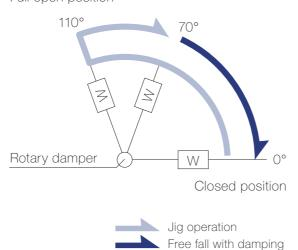
(Secures the housing of a rotary damper and moves its shaft)
All rotary dampers are managed by the following closing time test.

Test mode [110°  $\rightarrow$  70° (Pause)  $\rightarrow$  (Free fall with damping)  $\rightarrow$  0°] \* Horizontal plane: 0°

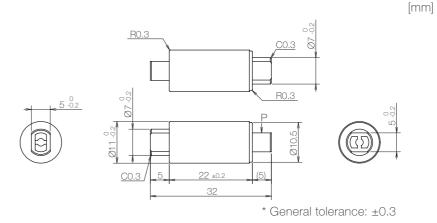
#### Inspection specification before shipping

Туре	Preset torque [N·m] (lbf·in)	Closing time
1K	0.10 (0.89)	
2K	0.20 (1.77)	2 to 15 sec
3K	0.30 (2.66)	

#### Full open position



### Product information

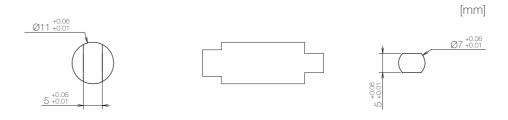


- Opening angle: 110°
  - Product weight: Approx. 3 g
  - Allowable radial load (P): 29.4 N

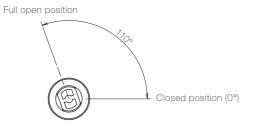
#### Main materials

Trialit illiatorialo		
	Housing	Plastic (POM)
	Cap	Plastic (POM)
	Shaft	Plastic (POM)

### Dimensions related to mounting



### Opening angle



\* Shaft position at the time of shipping: Closed position



### Product lineup









Features

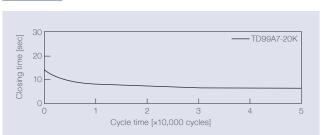
- Made with chemical-resistant PBT plastic is used
- Capable of achieving high torque at all opening angles
- TD99 series is identifiable by the shaft color

Product name	Torque [N·m] (lbf·in)	Damping direction	Shaft color
TD99A7-10K	1.0 (8.85)		
TD99A7-15K	1.5 (13.28)	CW	North brown
TD99A7-20K	2.0 (17.70)		

Product name	Torque [N·m] (lbf·in)	Damping direction	Shaft color
TD99B7-10K	1.0 (8.85)		
TD99B7-15K	1.5 (13.28)	CCW	Coffee brown
TD99B7-20K	2.0 (17.70)		

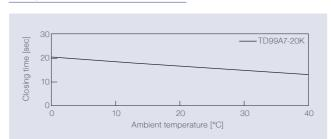
### Product specifications

#### Durability



Torque	2.0 N·m (17.70 lbf•in)
Torque	2.0 14 111 (17.70 101 111)
Radial load	N/A
Angle range of closing time	65 to -45 deg.
Temperature	23 ± 2°C (73.4 ± 35.6°F)
Durability	50,000 cycles

#### Temperature characteristics



Measured according to the performance management testing method shown below after leaving in each designated ambient temperature for over one hour.

### Performance management testing method

As the torque of partial rotation angle dampers is not consistent, the closing time measurement jig is used for the performance tests.

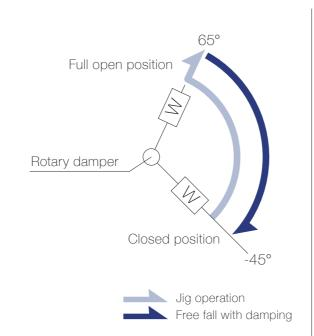
#### [Operation during measurement]

(Secures the housing of a rotary damper and moves its shaft) All rotary dampers are managed by the following closing time test.

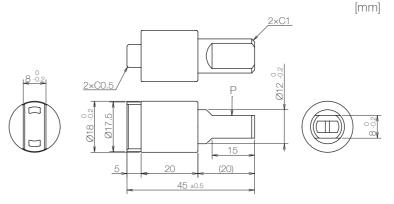
Test mode [-45°  $\rightarrow$  65° (Pause)  $\rightarrow$  (Free fall with damping)  $\rightarrow$  -45°] \* Horizontal plane: 0°



Туре	Preset torque [N·m] (lbf·in)	Closing time
10K	1.0 (8.85)	
15K	1.5 (13.28)	5 to 20 sec
20K	2.0 (17.70)	



#### Product information



\* General tolerance: ±0.3

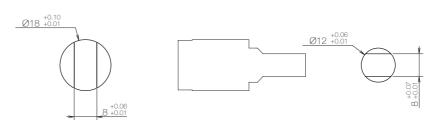
- Opening angle: 110°
- Product weight: Approx. 10 g
- Allowable radial load (P): 29.4 N

#### Main materials

Housing	Plastic (PBT)	
Cap	Plastic (PBT)	
Shaft	Plastic (PBT)	

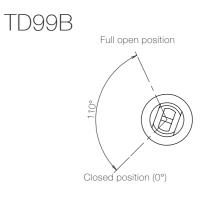
### Dimensions related to mounting

[mm]



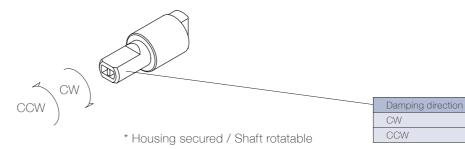
### Opening angle

TD99A Full open position Closed position (0°)



\* Shaft position at the time of shipping: Closed position

#### Damping directions





### Product lineup



#### Features

- Outer mounting diameter of Ø 10 mm (Ultra-small diameter and thin type)
- Bidirectional rotary damper
- The mounting flange corresponds to the bottom face
- Only the housing shape is different from that of the TD130

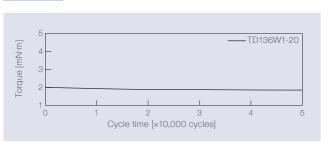
Product image

Product name	Torque [mN·m] (lbf·in)	Damping direction
TD136W1-20	$2.0 \pm 0.7 \ (0.02 \pm 0.01)$	Bidirectional

The torque of all rotary dampers is measured at a rotational speed of 20 min<sup>-1</sup>. One direction rotary dampers are not available.

### Product specifications

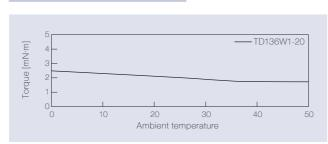
#### Durability



Measurement of torque at a rotation speed of 20 min<sup>-1</sup>

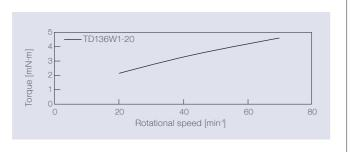
Test method	CW & CCW rotation test	
Operation mode	Continuous twist rotation at 360°	
Test speed	10 cycles / min	
Radial load	N/A	
Thrust load	N/A	
Damper rotation frequency	One rotation in the CW and CCW directions, respectively	
Durability	50,000 cycles	

#### Temperature characteristics



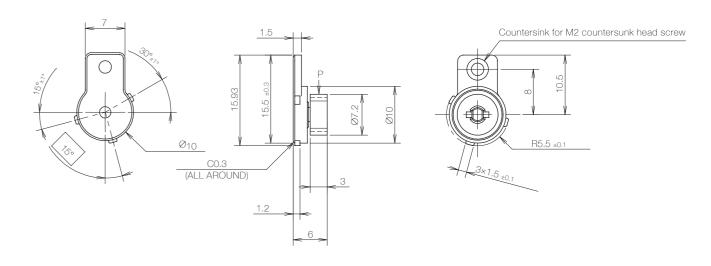
The torque achieved during rotation at 20 min<sup>-1</sup> in the designated ambient temperature is shown.

#### Speed characteristics



### Product information

[mm]



\* General tolerance: ±0.2

#### Gear specifications

acai specifications	
Standard spur gear	
Involute and full depth tooth	
0.6	
20°	
10	
Ø 6	
_	
2.74 / 2	

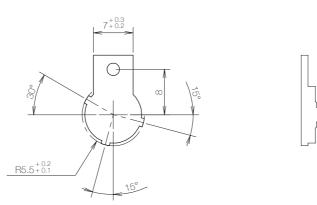
- Product weight: Approx. 0.4 g

- Allowable radial load (P): 2.0 N

#### Main materials

Housing	Plastic (PC)
Сар	Plastic (PC)
Gear	Plastic (POM)
Shaft	Plastic (POM)

### Dimensions related to mounting



#### Product lineup



#### Features

- Outer product diameter of Ø 6 mm (Ultra compact)
- Bidirectional rotary damper
- Made with impact-resistant polycarbonate (PC) plastic
- Due to its gray color, the product is inconspicuous after mounting

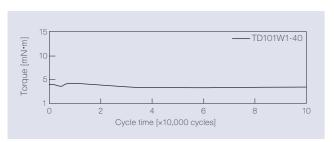
Product image

Product name	Torque [mN·m] (lbf·in)	Damping direction	
TD101W1-25	$2.5^{+1.3}_{-0.6}$ (0.02 ± 0.01)	Bidirectional	
TD101W1-40	4.0 ± 2.2 (0.04 ± 0.02)	bidirectional	

The torque of all rotary dampers is measured at a rotational speed of 30 min<sup>-1</sup>. One direction rotary dampers are not available.

### Product specifications

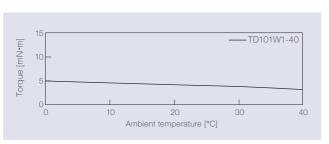
#### Durability



Measurement of torque at a rotation speed of 30 min<sup>-1</sup>

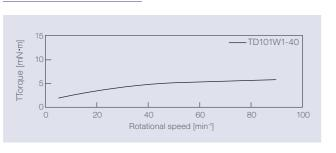
Test method	CW & CCW rotation test	
Operation mode	Rotation in the CW direction for	
	2 seconds	
	→ Suspension for 1 second	
	→ Rotation in the CCW direction for	
	2 seconds	
	→ Suspension for 1 second	
Rotation speed	30 min <sup>-1</sup>	
Dompor rotation fraguency	One rotation in the CW and CCW	
Damper rotation frequency	directions, respectively	
Durability	100,000 cycles	

### Temperature characteristics



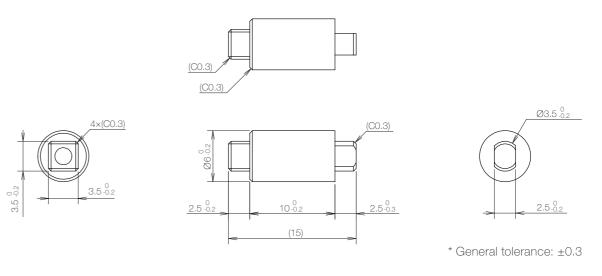
The torque achieved during rotation at 30 min<sup>-1</sup> in the designated ambient temperature is shown.

#### Speed characteristics



### Product information

[mm]

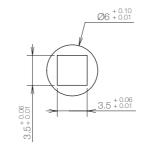


- Product weight: Approx. 0.5 g

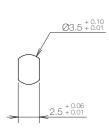
#### Main materials

Housing	Plastic (PC)
Shaft	Plastic (PC)

### Dimensions related to mounting









#### Product lineup





TD102W1-40





TD102W1-150

Features

- Outer mounting diameter of Ø 14.9 mm (Small diameter and thin type)
- Bidirectional rotary damper
- The mounting flange corresponds to the bottom face
- The shaft colors enable identification of the torque

Product name	Torque [mN·m] (lbf·in)	Damping direction	Shaft color
TD102W1-25	2.5 ± 1.0 (0.02 ± 0.01)		White
TD102W1-40	4.0 ± 1.0 (0.04 ± 0.01)	Bidirectional	Yellow
TD102W1-60	6.0 ± 1.5 (0.05 ± 0.01)		Purple

Product name	Torque [mN·m] (lbf·in)	Damping direction	Shaft color
TD102W1-80	8.0 ± 1.5 (0.07 ± 0.01)		Green
TD102W1-120	12.0 ± 2.0 (0.11 ± 0.02)	Bidirectional	Black
TD102W1-150	15.0 ± 2.5 (0.13 ± 0.02)		Red

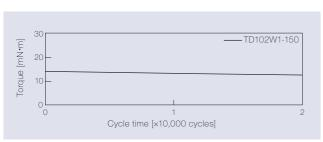
The torque of all rotary dampers is measured at a rotational speed of 20 min<sup>-1</sup>.

The products without gear have "(G-L)" at the end of the product name.

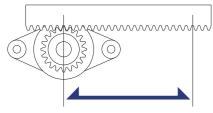
One direction rotary dampers are not available.

### Product specifications

#### Durability

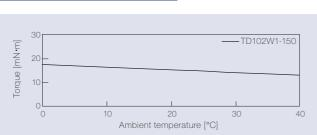


Measurement of torque at a rotation speed of 20 min<sup>-1</sup>



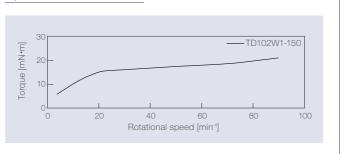
Test method	Rack-and-pinion
Travel speed	16 mm / sec
Pinion rotation speed	30 min <sup>-1</sup>
Damper rotation frequency	Two rotation in the CW and CCW directions, respectively
Durability	20,000 cycles

#### Temperature characteristics



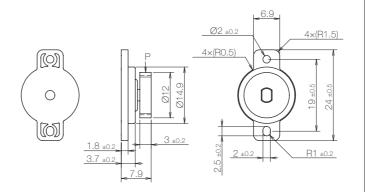
The torque achieved during rotation at 20 min<sup>-1</sup> in the designated ambient temperature is shown.

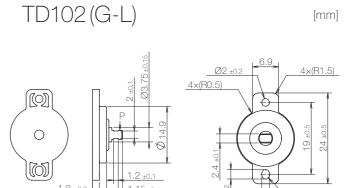
#### Speed characteristics



### Product information

TD102 [mm]





\* General tolerance: ±0.3

#### Gear specifications

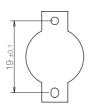
Туре	Standard spur gear	
Tooth profile	Involute and full depth tooth	
Module 0.8		
Pressure angle	20°	
Number of teeth	13	
P.C.D[mm]	Ø 10.4	
Addendum modification	-	
Base tangent length/Number	3.68 / 2	
P.C.D[mm] Addendum modification	Ø 10.4 -	

- Product weight: Approx. 1.5 g (With gear)
- Allowable radial load (P): 2.0 N

#### Main materials

Housing	Plastic (PC)	
Cap	Plastic (PC)	
Gear	Plastic (POM)	
Shaft	Plastic (POM)	

### Dimensions related to mounting





### Product lineup



#### Features

- Outer mounting diameter of Ø 10 mm (Ultra-small diameter and thin type)
- Bidirectional rotary damper
- The mounting flange corresponds to the bottom face
- Only the housing shape is different from that of the TD136

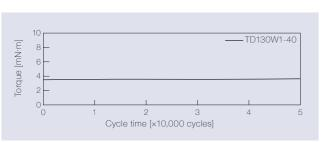
Product image

Product name	Torque [mN·m] (lbf·in)	Damping direction
TD130W1-40	4.0 ± 1.0 (0.04 ± 0.01)	Bidirectional

The torque of all rotary dampers is measured at a rotational speed of 20 min<sup>-1</sup>. One direction rotary dampers are not available.

### Product specifications

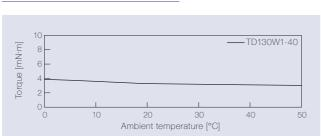
#### Durability



Measurement of torque at a rotation speed of 20 min<sup>-1</sup>

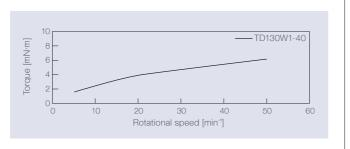
CW & CCW rotation test	
Continuous twist rotation at 360°	
10 cycles / min	
N/A	
N/A	
One rotation in the CW and CCW directions, respectively	
50,000 cycles	

#### Temperature characteristics



The torque achieved during rotation at 20 min<sup>-1</sup> in the designated ambient temperature is shown.

#### Speed characteristics

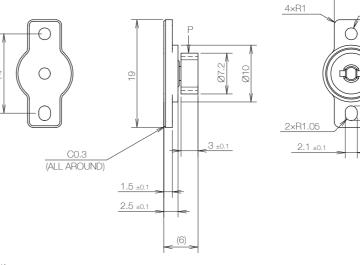


### Product information

#### [mm]

6 ±0.1

Ø2.1 ±0.1



\* General tolerance: ±0.2

Gear specifications

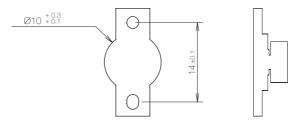
0.00.000		
Туре	Standard spur gear	
Tooth profile	Involute and full depth tooth	
Module	0.6	
Pressure angle	20°	
Number of teeth	10	
P.C.D[mm]	Ø 6	
Addendum modification	_	
Base tangent length/Number	2.74 / 2	

- Product weight: Approx. 0.4 g
- Allowable radial load (P): 2.0 N

#### Main materials

Housing	Plastic (PC)
Cap	Plastic (PC)
Gear	Plastic (POM)
Shaft	Plastic (POM)

### Dimensions related to mounting





### Product lineup





Product image

TD88(G-L)

Features

- High durability

Product name	Torque [mN·m] (lbf·in)	Damping direction	Cap color
TD88R1-100	10.0 ± 5 (0.09 ± 0.04)		
TD88R1-200	20.0 ± 8 (0.18 ± 0.07)	CW	Dark grav
TD88R1-300	30.0 ± 9 (0.27 ± 0.08)	CVV	Daik glay
TD88R1-400	40.0 ± 10 (0.35 ± 0.09)		

Product name	Torque [mN·m] (lbf·in)	Damping direction	Cap color
TD88L1-100	10.0 ± 5 (0.09 ± 0.04)		
TD88L1-200	20.0 ± 8 (0.18 ± 0.07)	CCW	Grav
TD88L1-300	30.0 ± 9 (0.27 ± 0.08)	0000	Ciray
TD88L1-400	40.0 ± 10 (0.35 ± 0.09)		

- Outer mounting diameter of Ø 15 mm

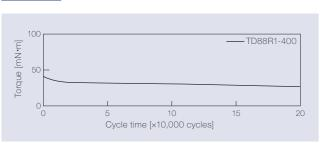
- Facilitates easy centering during mounting

- One direction rotary damper

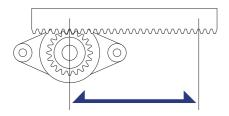
The torque of all rotary dampers is measured at a rotational speed of 30 min<sup>-1</sup>. The products without gear have "(G-L)" at the end of the product name. Bidirectional TD88 rotary dampers are not available.

### Product specifications

#### Durability

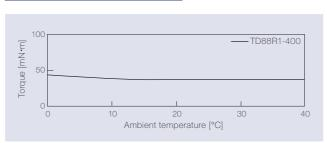


Measurement of torque at a rotation speed of 30 min<sup>-1</sup>



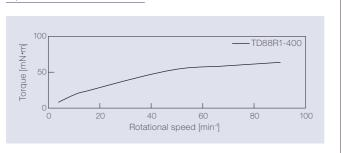
Test method	Rack-and-pinion	
Travel speed	14 mm / sec	
Pinion rotation speed	30 min <sup>-1</sup>	
Damper rotation frequency	One rotation in the CW and CCW directions, respectively	
Durability	200,000 cycles	

#### Temperature characteristics



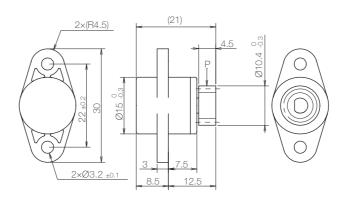
The torque achieved during rotation at 30 min<sup>-1</sup> in the designated ambient temperature is shown.

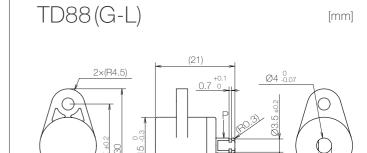
#### Speed characteristics



### Product information

TD88 [mm]





\* General tolerance: ±0.3

#### Gear specifications

Type	Standard spur gear
Tooth profile	Involute and full depth tooth
Module	0.8
Pressure angle	20°
Number of teeth	11
P.C.D[mm]	Ø 8.8
Addendum modification	-
Base tangent length / Number	3.67 / 2

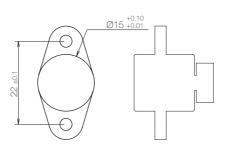
- Product weight: Approx. 7 g (With gear)
- Allowable radial load (P): 5.0 N

#### Main materials

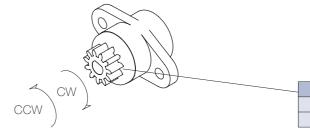
Housing	Plastic (PC)	
Cap	Plastic (PC)	
Gear	Plastic (POM)	
Shaft	Stainless steel (SUS)	

### Dimensions related to mounting

[mm]



### Damping directions



 Damping direction	Cap color
CW	Dark gray
CCW	Gray

#### Product lineup



Product image









TD62W TD62(G-L)

#### Features

- Middle torque range of our continuous rotation dampers
- Outer mounting diameter of Ø 25 mm
- Facilitates easy centering during
- A wide variety of torques

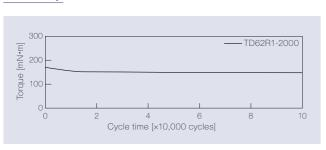
Product name	Product name Torque [mN·m] (lbf·in)		Cap color
TD62R1-300	30.0 ± 9 (0.27 ± 0.08)		
TD62R1-600	60.0 ± 15 (0.53 ± 0.13)		
TD62R1-900	90.0 ± 18 (0.80 ± 0.16)	CW	Dark gray
TD62R1-1500	150.0 ± 30 (1.33 ± 0.27)		
TD62R1-2000	200.0 ± 40 (1.77 ± 0.35)		

Product name	Torque [mN·m] (lbf·in)	Damping direction	Cap color
TD62L1-300	30.0 ± 9 (0.27 ± 0.08)		
TD62L1-600	60.0 ± 15 (0.53 ± 0.13)		
TD62L1-900	90.0 ± 18 (0.80 ± 0.16)	CCW	Gray
TD62L1-1500	150.0 ± 30 (1.33 ± 0.27)		
TD62L1-2000	200.0 ± 40 (1.77 ± 0.35)		

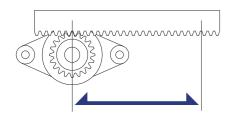
The torque of all rotary dampers is measured at a rotational speed of 30 min<sup>-1</sup>. The products without gear have "(G-L)" at the end of the product name. Bidirectional type products have "W" instead of "R" (or "L" ) in their names.

### Product specifications

#### Durability

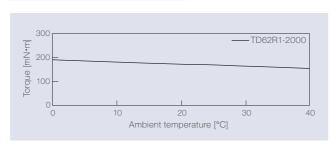


Measurement of torque at a rotation speed of 30 min<sup>-1</sup>



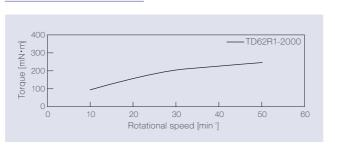
Test method	Rack-and-pinion	
Travel speed	24 mm / sec	
Pinion rotation speed	30 min <sup>-1</sup>	
Damper rotation frequency	One rotation in the CW and CCW directions, respectively	
Durability	100,000 cycles	

#### Temperature characteristics

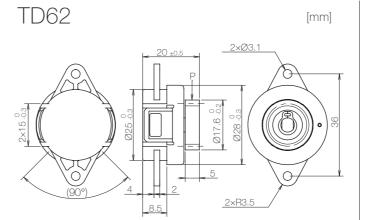


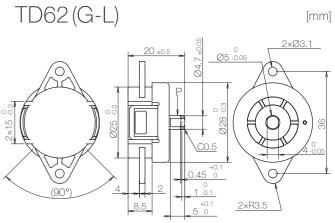
The torque achieved during rotation at 30 min<sup>-1</sup> in the designated ambient temperature is shown.

#### Speed characteristics



### Product information





\* The dimensions of the shaft of bidirectional type products are different from the one shown in the catalog. Please contact us.

\* General tolerance: ±0.3

#### Gear specifications

Type	Standard spur gear
Tooth profile	Involute and full depth tooth
Module	1
Pressure angle	20°
Number of teeth	15
P.C.D[mm]	Ø 15
Addendum modification	+0.3
Base tangent length/Number	4.84 / 2

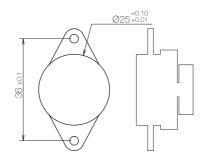
- Product weight: Approx. 15 g (With gear)
- Allowable radial load (P): 13.4 N

#### Main materials

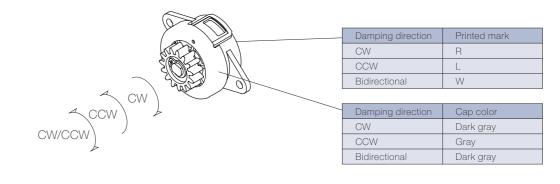
an materiale			
Housing		Plastic (POM)	
Cap		Plastic (POM)	
Gear		Plastic (POM)	
	CW	Ctainlana ataal (CLIC)	
Shaft	CCW	Stainless steel (SUS)	
	Bidirectional	Plastic (POM)	

### Dimensions related to mounting

[mm]



### Damping directions





### Product lineup







Product image

TD96(G-L)

#### Features

- Outer mounting diameter of Ø 25 mm
- One direction rotary damper
- The mounting flange corresponds to the bottom face

Product name	Torque [mN·m] (lbf·in)	Damping direction	Cap color
TD96R1-500	50.0 ± 10 (0.44 ± 0.09)		
TD96R1-1000	100.0 ± 20 (0.89 ± 0.18)	CW	Dark gray
TD96R1-1500	150.0 ± 30 (1.33 ± 0.27)		

Product name	Torque [mN·m] (lbf·in)	Damping direction	Cap color
TD96L1-500	50.0 ± 10 (0.44 ± 0.09)		
TD96L1-1000	100.0 ± 20 (0.89 ± 0.18)	CCW	Gray
TD96L1-1500	150.0 ± 30 (1.33 ± 0.27)		

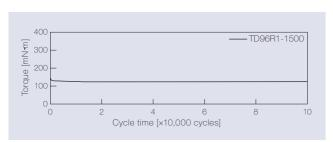
The torque of all rotary dampers is measured at a rotational speed of 20 min<sup>-1</sup>.

The products without gear have "(G-L)" at the end of the product name.

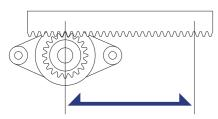
Bidirectional TD96 rotary dampers are not available.

### Product specifications

#### Durability

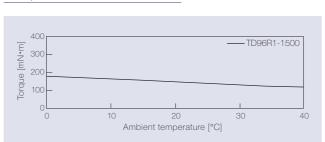


Measurement of torque at a rotation speed of 20 min<sup>-1</sup>



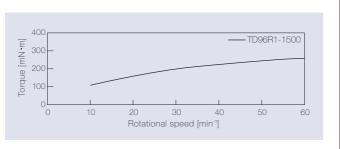
Test method	Rack-and-pinion
Travel speed	20 mm / sec
Pinion rotation speed	30 min <sup>-1</sup>
Damper rotation frequency	One rotation in the CW and CCW directions, respectively
Durability	100,000 cycles

#### Temperature characteristics



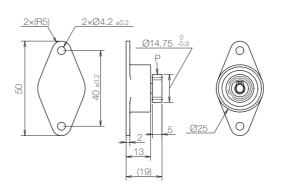
The torque achieved during rotation at 20 min<sup>-1</sup> in the designated ambient temperature is shown.

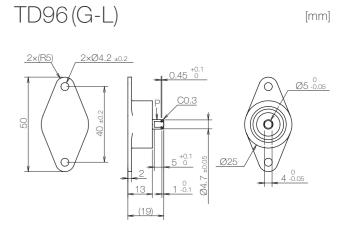
#### Speed characteristics



### Product information

TD96 [mm]





\* General tolerance: ±0.3

Gear specifications

Туре	Standard spur gear
Tooth profile	Involute and full depth tooth
Module	1
Pressure angle	20°
Number of teeth	12
P.C.D[mm]	Ø 12
Addendum modification	+0.375
Base tangent length / Number	4.85 / 2
Base langent length / Number	4.80 / 2

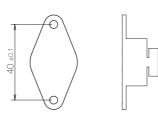
- Product weight: Approx. 13 g (With gear)
- Allowable radial load (P): 13.4 N

#### Main materials

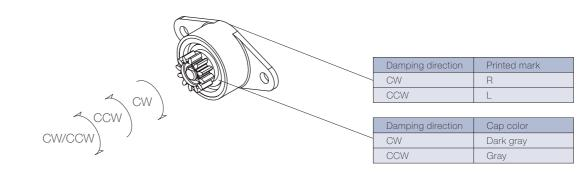
Housing	Plastic (PC)
Cap	Plastic (PC)
Gear	Plastic (POM)
Shaft	Stainless steel (SUS)

### Dimensions related to mounting

[mm]



### Damping directions



#### Product lineup



Product image









TD58W(G-L) TD58W TD58(G-L)

#### Features

- Highest torque among our continuous rotation dampers
- Outer mounting diameter of Ø 31 mm
- Facilitates easy centering during mounting
- A wide variety of torques
- Best-selling continuous rotation

Product name	Torque [N·m] (lbf·in)	Damping direction	Cap color
TD58R1-3K	0.3 ± 0.06 (2.66 ± 0.53)		
TD58R1-5K	0.5 ± 0.10 (4.43 ± 0.89)	CW	Dark gray
TD58R1-8K	0.8 ± 0.16 (7.08 ± 1.42)		Daik glay
TD58R1-16K	1.6 ± 0.32 (14.16 ± 2.83)		

Product name	Torque [N·m] (lbf·in)	Damping direction	Cap color
TD58L1-3K	0.3 ± 0.06 (2.66 ± 0.53)		
TD58L1-5K	0.5 ± 0.10 (4.43 ± 0.89)	CCW	Grav
TD58L1-8K	0.8 ± 0.16 (7.08 ± 1.42)	- COVV Gray	
TD58L1-16K	1.6 ± 0.32 (14.16 ± 2.83)		

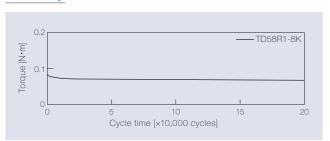
The torque of all rotary dampers is measured at a rotational speed of 30 min<sup>-1</sup>.

The products without gear have "(G-L)" at the end of the product name.

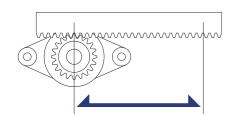
Bidirectional type products have "W" instead of "R" (or "L" ) in their names.

### Product specifications

#### Durability

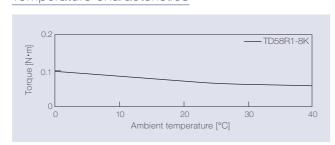


Measurement of torque at a rotation speed of 30 min<sup>-1</sup>



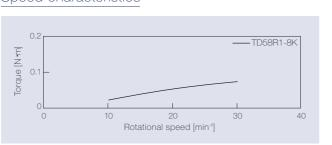
Test method		Rack-and	l-pinion
Travel speed		75 mm / sec	
Pinion rotation speed		30 min <sup>-1</sup>	
Pinion		P.C.D = Ø 48mm Module = 1.5 Number of teeth = 32	
Damper rotation frequency		One rotation in the CW and CCW directions, respectively	
Durability	Excluding TD58	R1/L1-16K	200,000 cycles
Durability	TD58R1/L1-16K		10,000 cycles

#### Temperature characteristics



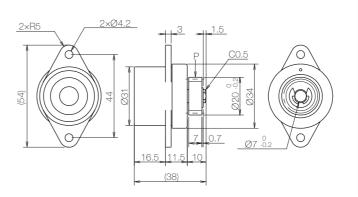
The torque achieved during rotation at 30 min<sup>-1</sup> in the designated ambient temperature is shown.

### Speed characteristics



### Product information

TD58 [mm]



Standard spur gear

20°

18

Ø 18

7.63 / 3

Involute and full depth tooth



\* General tolerance: ±0.3

[mm]

- Product weight: Approx. 42 g (With gear)
- Allowable radial load (P): 13.4 N

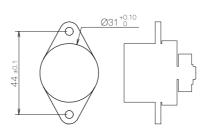
TD58 (G-L)

#### Main materials

* 10411 1 1 1 1044		
Housing		Plastic (POM)
Cap		Plastic (POM)
Gear		Plastic (POM)
CW		Hardening steel
Shaft	CCW	(Electroless nickel-plated)
	Bidirectional	Zinc alloy (ZDC)

### Dimensions related to mounting

[mm]



Gear specifications

Туре

Tooth profile

Number of teeth

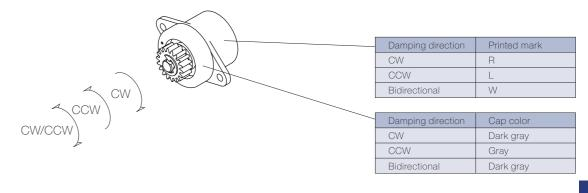
Addendum modification

Base tangent length / Number

Module Pressure angle

P.C.D[mm]

### Damping directions



# Precautions for use

Read before use.

### Marning

Precautions to prevent injury and accidents.

#### Improper use could lead to damage and breakage.

Carefully read the specifications and precautions for the rotary dampers and carry out the initial performance verification, durability test, and environment test to sufficiently verify the quality and safety of the product to which the rotary damper is mounted.

■ Disassembly, modification, reworking, and repair of rotary dampers could cause an accident. Disassembling, modifying, reworking, or repairing rotary dampers is prohibited. A deterioration in performance or strength may lead to a malfunction or an accident.

#### ■ Do not use beyond the product specifications and ratings.

Using the rotary dampers outside the range of their product specifications could cause an accident.

#### ■ Do not set on fire.

Setting fire to a rotary damper could cause a fire or an explosion.

#### ■ Do not use rotary dampers as stopper.

Be sure to place a stopper to prevent the opening/closing angle of the rotary damper from exceeding its allowable limit.

#### ■ Do not use the rotary damper if it is found to be defective.

The performance of the rotary damper may be insufficient, leading to an accident.

### 🗥 Caution

Describes the precautions for using the rotary dampers safely and correctly.

- Secure sufficient strength of the peripheral component to which the rotary damper is mounted. Consider the safety factor of the component to which the rotary damper is mounted, based on the load torque, to prevent it from breaking.
- Do not use outside the range of the operating temperature.

If the range of the operating temperature is exceeded, the part strength of the rotary damper varies, and sufficient performance cannot be achieved.

#### ■ Do not apply a load exceeding the preset torque.

Any use under a load exceeding the specified torque described on the specification sheet of each rotary damper or under an external force that operates the opening/closing angle of the rotary damper in 1.0 second or less could cause breakage.

- Avoid attaching an organic solvent (such as thinner and ether) or using it in a corrosive atmosphere. Organic solvents could melt or decrease the strength of the components of the rotary dampers.
- Treat as industrial waste when disposing.

For environmental preservation, dispose of according to the law concerning waste treatment and cleaning.

### About rotary dampers

#### Q: Please tell what "CW/CCW" means in terms of the direction.

A: The direction of rotation of the shaft in which torque is generated.

When looking from the shaft side with the housing fixed, torque is generated:

- if the shaft is rotated clockwise CW (R)
- if the shaft is rotated counterclockwise CCW (L)
- in both directions CW & CCW

#### Q: What kind of oil is used?

A: Silicone oil.

#### Q: Although the direction of rotation of the shaft of the rotary damper is shown in the catalog, what will happen if the housing is rotated?

A: The direction of rotation in which torque is generated is the opposite. If the shaft direction of rotation as described in the catalog is CW, rotating the housing in the CCW direction generates torque. The torque characteristics are the same as the ones that can be obtained when the shaft is rotated.

### Q: Can partial-rotation-angle rotary dampers produce a damping effect from bidirectional rotation?

A: Yes, they can.

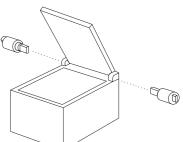
#### Q: Will the torque value be doubled if two rotary dampers are mounted to an application?

Example: The torque of the lid: 2.0 N·m Mount the rotary dampers onto both sides of the lid in a way such that the shaft faces inward.

- TD99A1-10K (1.0 N·m in the CW direction)
- TD99B1-10K (1.0 N·m in the CCW direction)

#### Q: I'd like to know about the places and methods of use for the products in detail.

A: The operations of the products are explained on our website in detail. Please search for "TOK Applications" and refer to the Application page.



### About torque

- Q: What is the torque management condition for the continuous-rotation rotary dampers described
- A: The basic measurement condition is 30 min-1 in a thermoneutral (23 ± 2°C) environment.
- Q: Why do the incoming products behave differently from the graph shown in the catalog?
- A: The graph shows typical values, and its operation is not guaranteed. All products shall comply with the product specifications specified by TOK.
- Q: Can rotary dampers, which are applicable to any other torque than as described in the catalog, be fabricated?
- A: It's on a case-by-case basis. Please contact us.
- Q: Is it possible to fabricate rotary dampers whose torque values are odd, but not nice round values, such as 5K, 10K, 15K, and 20K?
- A: Although the torque values can be adjusted more or less, the unit price increases because of customization.

### About the tests of rotary dampers

- Q: Is it possible to carry out a new test that is not carried out by TOK?
- A: It is almost possible.
  - There may be an additional cost depending on the test conditions. (Example: A case where the test cannot be carried out with existing equipment or where it takes a long time to carry out the test)

### About prices

- Q: Does the product price vary depending on the torque value, even within the same product series? A: Some products with relatively higher torque have higher prices, even within the same product series.
- Q: What is the difference in price between the products in the catalog and the ones not in the catalog?
- A: As it depends on the specifications and quantity of the product that a customer desires, please contact us.

### About purchase

- Q: Are you selling products online?
- A: No, we are not. There are TOK branch offices in Japan, China, the USA, and Germany. Please contact each TOK office to purchase our products.
- Q: Please advise about the minimum order quantity (MOQ).
- A: The MOQ is 10 pcs.
- Q: Please advise about the payment conditions.
- A: Payment is T. T. remittance in advance.
- Q: Please advise about trade terms.
- A: The trade terms for the first order are EXW TOKYO. For products in mass production quantities, trade terms are discussed separately (TBD).
- Q: What kind of currencies do you handle?
- A: Japanese yen and US dollars.
- Q: Do you have local distributors?
- A: We have distributors in Asia and Germany.
  - We can ship products from TOK bases in Japan, China, and the United States.

### About production

- Q: How long is the lead time before delivery?
- A: The products in stock are shipped within one week after receipt of payment. Anytime products are out of stock, we estimate the lead time, so please contact us.
- Q: How long is the lead time for fabrication of a mold?
- A: As a rough indication, it takes approximately three months before submission of a mold sample.
- Q: Please advise about production bases.
- A: We have factories in Japan (Yamanashi) and China (Shanghai and Shenzhen). In our factories in China, production is implemented according to Japanese management criteria. Only mass production is implemented in our factories in China, and small-lot production is implemented in Japan.
- Q: Please advise about packing method.
- A: Please contact us, because it varies depending on the product type and quantity sold.

### Sales office



TOK, Inc. <u>Headquarters</u>

1-17-12, Azusawa, Itabashi, Tokyo, 174-8501, Japan

t: +81-3-3969-1584 (Japanese/English) • e: support@tok-inc.com • web: tok-inc.com/en



Shanghai TOK Precision Damper Bearing Co.,Ltd

Bldg2, 3 Yanghebang Road, Jiuting Town, Songjiang District, Shanghai, China 201615

t: +86-21-6769-6909 (English/Japanese/Mandarin) • web: shtok.1688.com



TOK Precision Component (Shenzhen) Co.,Ltd

1-1 1-5 Yanbao Street, Zhongxin, Village, Pingdi Town, Long gang District, China

t: +86-755-8994-3116 (Japanese/Mandarin) • web: shop1403801654111.1688.com



TOK Industry (H.K) Ltd

Rm.1711, 17/F Landmark North, 39 Lung Sum Avenue, Sheung Shui, N.T., Hong Kong, China t: +852-2690-2829 (English/Japanese/Mandarin/Cantonese)



TOK America, Inc.

15707 Rockfield Blvd. Suite, 240 Irvine, CA 92618 USA

t: +1-844-486-5872 (English/Japanese) • e: contact@tok-usa.com • web: tok-usa.com

### Factory



TOK, Inc. Yamanashi Factory

809, Shimoimai, Kai-city, Yamanashi Pref., 400-0105 Japan

t: +81-551-28-4581 (Japanese)



Shanghai TOK Precision Damper Bearing Co.,Ltd Shanghai Factory

Bldg2, 3 Yanghebang Road, Jiuting Town, Songjiang District, Shanghai, China 201615

t: +86-21-6769-6773 (English/Japanese/Mandarin) • web: shtok.1688.com



TOK Precision Component (Shenzhen) Co.,Ltd Shenzhen Factory

1-1 1-5 Yanbao Street, Zhongxin, Village, Pingdi Town, Long gang District, China

t: +86-755-8994-3116 (Japanese/Mandarin) • web: shop1403801654111.1688.com

### Representative office



TOK, Inc. Düsseldorf Representative Office

ABD Business Center 4F, Oststr. 54, 40211 Düsseldorf Germany

t: +49-211-9350-131 (English/Japanese) • e: support@tok-inc.com

January 2022 1st edition